INTRON[®] A Interferon alfa-2b, recombinant

For Injection

PRODUCT INFORMATION

WARNING

Alpha interferons, including INTRON[®] A, cause or aggravate fatal or life-threatening neuropsychiatric, autoimmune, ischemic, and infectious disorders. Patients should be monitored closely with periodic clinical and laboratory evaluations. Patients with persistently severe or worsening signs or symptoms of these conditions should be withdrawn from therapy. In many but not all cases these disorders resolve after stopping INTRON A therapy. See WARNINGS and ADVERSE REACTIONS.

DESCRIPTION

INTRON[®] A (Interferon alfa-2b) for intramuscular, subcutaneous, intralesional, or intravenous Injection is a purified sterile recombinant interferon product.

INTRON A recombinant for Injection has been classified as an alpha interferon and is a water-soluble protein with a molecular weight of 19,271 daltons produced by recombinant DNA techniques. It is obtained from the bacterial fermentation of a strain of *Escherichia coli* bearing a genetically engineered plasmid containing an interferon alfa-2b gene from human leukocytes. The fermentation is carried out in a defined nutrient medium containing the antibiotic tetracycline hydrochloride at a concentration of 5 to 10 mg/L; the presence of this antibiotic is not detectable in the final product. The specific activity of interferon alfa-2b, recombinant is approximately 2.6×10^8 IU/mg protein as measured by the HPLC assay.

	Powder for Injection											
Vial Strength Million IU	mL Diluent	Final Concentration after Reconstitution million IU/mL [*]	mg INTRON A [†] per vial	Route of Administration								
10	1	10	0.038	IM, SC, IV, IL								
18	1	18	0.069	IM, SC, IV								
50	1	50	0.192	IM, SC, IV								

* Each mL also contains 20 mg glycine, 2.3 mg sodium phosphate dibasic, 0.55 mg sodium phosphate monobasic, and 1.0 mg human albumin.

[†] Based on the specific activity of approximately 2.6×10^{8} IU/mg protein, as measured by HPLC assay.

Prior to administration, the INTRON A Powder for Injection is to be reconstituted with the provided Diluent for INTRON A (Sterile Water for Injection USP) (see **DOSAGE AND ADMINISTRATION**). INTRON A Powder for Injection is a white to cream-colored powder.

	Solution Vials for Injection								
Vial Strength	Concentration*	mg INTRON A [†] per vial	Route of Administration						
18 [‡] MIU multidose	3 million IU/0.5 mL	0.088	IM, SC						
25 [§] MIU multidose	5 million IU/0.5 mL	0.123	IM, SC, IL						

* Each mL contains 7.5 mg sodium chloride, 1.8 mg sodium phosphate dibasic, 1.3 mg sodium phosphate monobasic, 0.1 mg edetate disodium, 0.1 mg polysorbate 80, and 1.5 mg m-cresol as a preservative.

[†] Based on the specific activity of approximately 2.6×10^{8} IU/mg protein as measured by HPLC assay.

This is a multidose vial which contains a total of 22.8 million IU of interferon alfa-2b, recombinant per 3.8 mL in order to provide the delivery of six 0.5-mL doses, each containing 3 million IU of INTRON A (for a label strength of 18 million IU).

S This is a multidose vial which contains a total of 32.0 million IU of interferon alfa-2b, recombinant per 3.2 mL in order to provide the delivery of five 0.5-mL doses, each containing 5 million IU of INTRON A (for a label strength of 25 million IU).

These packages do not require reconstitution prior to administration (see **DOSAGE AND ADMINISTRATION**). INTRON A Solution for Injection is a clear, colorless solution.

CLINICAL PHARMACOLOGY

General

The interferons are a family of naturally occurring small proteins and glycoproteins with molecular weights of approximately 15,000 to 27,600 daltons produced and secreted by cells in response to viral infections and to synthetic or biological inducers.

Preclinical Pharmacology

Interferons exert their cellular activities by binding to specific membrane receptors on the cell surface. Once bound to the cell membrane, interferons initiate a complex sequence of intracellular events. *In vitro* studies demonstrated that these include the induction of certain enzymes, suppression of

cell proliferation, immunomodulating activities such as enhancement of the phagocytic activity of macrophages and augmentation of the specific cytotoxicity of lymphocytes for target cells, and inhibition of virus replication in virus-infected cells.

In a study using human hepatoblastoma cell line HB 611, the *in vitro* antiviral activity of alpha interferon was demonstrated by its inhibition of hepatitis B virus (HBV) replication.

The correlation between these *in vitro* data and the clinical results is unknown. Any of these activities might contribute to interferon's therapeutic effects.

Pharmacokinetics

The pharmacokinetics of INTRON[®] A were studied in 12 healthy male volunteers following single doses of 5 million IU/m² administered intramuscularly, subcutaneously, and as a 30-minute intravenous infusion in a crossover design.

The mean serum INTRON A concentrations following intramuscular and subcutaneous injections were comparable. The maximum serum concentrations obtained via these routes were approximately 18 to 116 IU/mL and occurred 3 to 12 hours after administration. The elimination half-life of INTRON A following both intramuscular and subcutaneous injections was approximately 2 to 3 hours. Serum concentrations were undetectable by 16 hours after the injections.

After intravenous administration, serum INTRON A concentrations peaked (135-273 IU/mL) by the end of the 30-minute infusion, then declined at a slightly more rapid rate than after intramuscular or subcutaneous drug administration, becoming undetectable 4 hours after the infusion. The elimination half-life was approximately 2 hours.

Urine INTRON A concentrations following a single dose (5 million IU/m^2) were not detectable after any of the parenteral routes of administration. This result was expected since preliminary studies with isolated and perfused rabbit kidneys have shown that the kidney may be the main site of interferon catabolism.

There are no pharmacokinetic data available for the intralesional route of administration.

Serum Neutralizing Antibodies

In INTRON A-treated patients tested for antibody activity in clinical trials, serum anti-interferon neutralizing antibodies were detected in 0% (0/90) of patients with hairy cell leukemia, 0.8% (2/260) of patients treated intralesionally for condylomata acuminata, and 4% (1/24) of patients with AIDS-Related Kaposi's Sarcoma. Serum neutralizing antibodies have been detected in less than 3% of patients treated with higher INTRON A doses in malignancies other than hairy cell leukemia or AIDS-Related Kaposi's Sarcoma. The clinical significance of the appearance of serum anti-interferon neutralizing activity in these indications is not known.

Serum anti-interferon neutralizing antibodies were detected in 7% (12/168) of patients either during treatment or after completing 12 to 48 weeks of treatment with 3 million IU TIW of INTRON A therapy for chronic hepatitis C and in 13% (6/48) of patients who received INTRON A therapy for chronic hepatitis B at 5 million IU QD for 4 months, and in 3% (1/33) of patients treated at 10 million IU TIW. Serum anti-interferon neutralizing antibodies were detected in 9% (5/53) of pediatric patients who received INTRON A therapy for chronic hepatitis B at 6 million IU/m² TIW. Among all chronic hepatitis B or C patients, pediatrics and adults with detectable serum neutralizing antibodies, the titers detected were low (22/24 with titers less than or equal to 1:160). The appearance of serum anti-interferon neutralizing activity did not appear to affect safety or efficacy.

Hairy Cell Leukemia

In clinical trials in patients with hairy cell leukemia, there was depression of hematopoiesis during the first 1 to 2 months of INTRON A treatment, resulting in reduced numbers of circulating red and white blood cells, and platelets. Subsequently, both splenectomized and nonsplenectomized patients achieved substantial and sustained improvements in granulocytes, platelets, and hemoglobin levels in 75% of treated patients and at least some improvement (minor responses) occurred in 90%. INTRON A treatment resulted in a decrease in bone marrow hypercellularity and hairy cell infiltrates. The hairy cell index (HCI), which represents the percent of bone marrow cellularity times the percent of hairy cell infiltrate, was greater than or equal to 50% at the beginning of the study in 87% of patients. The percentage of patients with such an HCI decreased to 25% after 6 months and to 14% after 1 year. These results indicate that even though hematologic improvement had occurred earlier, prolonged INTRON A treatment may be required to obtain maximal reduction in tumor cell infiltrates in the bone marrow.

The percentage of patients with hairy cell leukemia who required red blood cell or platelet transfusions decreased significantly during treatment and the percentage of patients with confirmed and serious infections declined as granulocyte counts improved. Reversal of splenomegaly and of clinically significant hypersplenism was demonstrated in some patients.

A study was conducted to assess the effects of extended INTRON A treatment on duration of response for patients who responded to initial therapy. In this study, 126 responding patients were randomized to receive additional INTRON A treatment for 6 months or observation for a comparable period, after 12 months of initial INTRON A therapy. During this 6-month period, 3% (2/66) of INTRON A-treated patients relapsed compared with 18% (11/60) who were not treated. This represents a significant difference in time to relapse in favor of continued INTRON A treatment (*P*=0.006/0.01, Log Rank/Wilcoxon). Since a small proportion of the total population had relapsed, median time to relapse could not be estimated in either group. A similar pattern in relapses was seen when all randomized treatment, including that beyond 6 months, and available follow-up data were assessed. The 15% (10/66) relapses among INTRON A patients occurred over a significantly longer period of time than the 40% (24/60) with observation (*P*=0.0002/0.0001, Log Rank/Wilcoxon). Median time to relapse was estimated, using the Kaplan-Meier method, to be 6.8 months in the observation group but could not be estimated in the INTRON A group.

Subsequent follow-up with a median time of approximately 40 months demonstrated an overall survival of 87.8%. In a comparable historical control group followed for 24 months, overall median survival was approximately 40%.

Malignant Melanoma

The safety and efficacy of INTRON A was evaluated as adjuvant to surgical treatment in patients with melanoma who were free of disease (post surgery) but at high risk for systemic recurrence. These included patients with lesions of Breslow thickness greater than 4 mm, or patients with lesions of any Breslow thickness with primary or recurrent nodal involvement. In a randomized, controlled trial in 280 patients, 143 patients received

INTRON A therapy at 20 million IU/m^2 intravenously five times per week for 4 weeks (induction phase) followed by 10 million IU/m^2 subcutaneously three times per week for 48 weeks (maintenance phase). In the clinical trial, the median daily INTRON A dose administered to patients was 19.1 million IU/m^2 during the induction phase and 9.1 million IU/m^2 during the maintenance phase. INTRON A therapy was begun less than or equal to 56 days after surgical resection. The remaining 137 patients were observed.

INTRON A therapy produced a significant increase in relapse-free and overall survival. Median time to relapse for the INTRON A-treated patients versus observation patients was 1.72 years versus 0.98 years (P<0.01, stratified Log Rank). The estimated 5-year relapse-free survival rate, using the Kaplan-Meier method, was 37% for INTRON A-treated patients versus 26% for observation patients. Median overall survival time for INTRON A-treated patients versus 2.78 years (P=0.047, stratified Log Rank). The estimated 5-year overall survival rate, using the Kaplan-Meier method, was 46% for INTRON A-treated patients versus 37% for observation patients.

In a second study of 642 resected high-risk melanoma patients, subjects were randomized equally to one of three groups: high-dose INTRON A therapy for 1 year (same schedule as above), low-dose INTRON A therapy for 2 years (3 MU/d TIW SC), and observation. Consistent with the earlier trial, high-dose INTRON A therapy demonstrated an improvement in relapse-free survival (3-year estimated RFS 48% versus 41%; median RFS 2.4 versus 1.6 years, *P*=not significant). Relapse-free survival in the low-dose INTRON A arm was similar to that seen in the observation arm. Neither high-dose nor low-dose INTRON A therapy showed a benefit in overall survival as compared to observation in this study.

Follicular Lymphoma

The safety and efficacy of INTRON A in conjunction with CHVP, a combination chemotherapy regimen, was evaluated as initial treatment in patients with clinically aggressive, large tumor burden, Stage III/IV follicular Non-Hodgkin's Lymphoma. Large tumor burden was defined by the presence of any one of the following: a nodal or extranodal tumor mass with a diameter of greater than 7 cm; involvement of at least three nodal sites (each with a diameter of greater than 3 cm); systemic symptoms; splenomegaly; serous effusion, orbital or epidural involvement; ureteral compression; or leukemia.

In a randomized, controlled trial, 130 patients received CHVP therapy and 135 patients received CHVP therapy plus INTRON A therapy at 5 million IU subcutaneously three times weekly for the duration of 18 months. CHVP chemotherapy consisted of cyclophosphamide 600 mg/m², doxorubicin 25 mg/m², and teniposide (VM-26) 60 mg/m², administered intravenously on Day 1 and prednisone at a daily dose of 40 mg/m² given orally on Days 1 to 5. Treatment consisted of six CHVP cycles administered monthly, followed by an additional six cycles administered every 2 months for 1 year. Patients in both treatment groups received a total of 12 CHVP cycles over 18 months.

The group receiving the combination of INTRON A therapy plus CHVP had a significantly longer progression-free survival (2.9 years versus 1.5 years, P=0.0001, Log Rank test). After a median follow-up of 6.1 years, the median survival for patients treated with CHVP alone was 5.5 years while median survival for patients treated with CHVP plus INTRON A therapy had not been reached (P=0.004, Log Rank test). In three additional published, randomized, controlled studies of the addition of interferon alpha to anthracycline-containing combination chemotherapy regimens, 1-3 the addition of interferon alpha was associated with significantly prolonged progression-free survival. Differences in overall survival were not consistently observed.

Condylomata Acuminata

Condylomata acuminata (venereal or genital warts) are associated with infections of the human papilloma virus (HPV). The safety and efficacy of INTRON A in the treatment of condylomata acuminata were evaluated in three controlled double-blind clinical trials. In these studies, INTRON A doses of 1 million IU per lesion were administered intralesionally three times a week (TIW), in less than or equal to 5 lesions per patient for 3 weeks. The patients were observed for up to 16 weeks after completion of the full treatment course.

INTRON A treatment of condylomata was significantly more effective than placebo, as measured by disappearance of lesions, decreases in lesion size, and by an overall change in disease status. Of 192 INTRON A-treated patients and 206 placebo-treated patients who were evaluable for efficacy at the time of best response during the course of the study, 42% of INTRON A patients versus 17% of placebo patients experienced clearing of all treated lesions. Likewise, 24% of INTRON A patients versus 8% of placebo patients experienced marked (75% to less than 100%) reduction in lesion size, 18% versus 9% experienced moderate (50% to 75%) reduction in lesion size, 10% versus 42% had a slight (less than 50%) reduction in lesion size, 5% versus 24% had no change in lesion size, and 0% versus 1% experienced exacerbation (*P*<0.001).

In one of these studies, 43% (54/125) of patients in whom multiple (less than or equal to 3) lesions were treated experienced complete clearing of all treated lesions during the course of the study. Of these patients, 81% remained cleared 16 weeks after treatment was initiated.

Patients who did not achieve total clearing of all their treated lesions had these same lesions treated with a second course of therapy. During this second course of treatment, 38% to 67% of patients had clearing of all treated lesions. The overall percentage of patients who had cleared all their treated lesions after two courses of treatment ranged from 57% to 85%.

INTRON A-treated lesions showed improvement within 2 to 4 weeks after the start of treatment in the above study; maximal response to INTRON A therapy was noted 4 to 8 weeks after initiation of treatment.

The response to INTRON A therapy was better in patients who had condylomata for shorter durations than in patients with lesions for a longer duration.

Another study involved 97 patients in whom three lesions were treated with either an intralesional injection of 1.5 million IU of INTRON A per lesion followed by a topical application of 25% podophyllin, or a topical application of 25% podophyllin alone. Treatment was given once a week for 3 weeks. The combined treatment of INTRON A and podophyllin was shown to be significantly more effective than podophyllin alone, as determined by the number of patients whose lesions cleared. This significant difference in response was evident after the second treatment (Week 3) and continued through 8 weeks post-treatment. At the time of the patient's best response, 67% (33/49) of the INTRON A- and podophyllin-treated patients had all three treated lesions clear while 42% (20/48) of the podophyllin-treated patients had all three clear (P=0.003).

AIDS-Related Kaposi's Sarcoma

The safety and efficacy of INTRON A in the treatment of Kaposi's Sarcoma (KS), a common manifestation of the Acquired Immune Deficiency Syndrome (AIDS), were evaluated in clinical trials in 144 patients.

In one study, INTRON A doses of 30 million IU/m^2 were administered subcutaneously three times per week (TIW) to patients with AIDS-Related KS. Doses were adjusted for patient tolerance. The average weekly dose delivered in the first 4 weeks was 150 million IU; at the end of 12 weeks this averaged 110 million IU/week; and by 24 weeks averaged 75 million IU/week.

Forty-four percent of asymptomatic patients responded versus 7% of symptomatic patients. The median time to response was approximately 2 months and 1 month, respectively, for asymptomatic and symptomatic patients. The median duration of response was approximately 3 months and 1 month, respectively, for the asymptomatic and symptomatic patients. Baseline T4/T8 ratios were 0.46 for responders versus 0.33 for nonresponders.

In another study, INTRON A doses of 35 million IU were administered subcutaneously, daily (QD), for 12 weeks. Maintenance treatment, with every other day dosing (QOD), was continued for up to 1 year in patients achieving antitumor and antiviral responses. The median time to response was 2 months and the median duration of response was 5 months in the asymptomatic patients.

In all studies, the likelihood of response was greatest in patients with relatively intact immune systems as assessed by baseline CD4 counts (interchangeable with T4 counts). Results at doses of 30 million IU/m^2 TIW and 35 million IU/QD were subcutaneously similar and are provided together in TABLE 1. This table demonstrates the relationship of response to baseline CD4 count in both asymptomatic and symptomatic patients in the 30 million IU/m^2 TIW and the 35 million IU/QD treatment groups.

In the 30 million IU study group, 7% (5/72) of patients were complete responders and 22% (16/72) of the patients were partial responders. The 35 million IU study had 13% (3/23 patients) complete responders and 17% (4/23) partial responders.

For patients who received 30 million IU TIW, the median survival time was longer in patients with CD4 greater than 200 (30.7 months) than in patients with CD4 less than or equal to 200 (8.9 months). Among responders, the median survival time was 22.6 months versus 9.7 months in nonresponders.

Chronic Hepatitis C

The safety and efficacy of INTRON A in the treatment of chronic hepatitis C was evaluated in 5 randomized clinical studies in which an INTRON A dose of 3 million IU three times a week (TIW) was assessed. The initial three studies were placebo-controlled trials that evaluated a 6-month (24-week) course of therapy. In each of the three studies, INTRON A therapy resulted in a reduction in serum alanine aminotransferase (ALT) in a greater proportion of patients versus control patients at the end of 6 months of dosing. During the 6 months of follow-up, approximately 50% of the patients who responded maintained their ALT response. A combined analysis comparing pretreatment and post-treatment liver biopsies revealed histological improvement in a statistically significantly greater proportion of INTRON A-treated patients compared to controls.

Two additional studies have investigated longer treatment durations (up to 24 months).^{5,6} Patients in the two studies to evaluate longer duration of treatment had hepatitis with or without cirrhosis in the absence of decompensated liver disease. Complete response to treatment was defined as normalization of the final two serum ALT levels during the treatment period. A sustained response was defined as a complete response at the end of the treatment period, with sustained normal ALT values lasting at least 6 months following discontinuation of therapy.

In Study 1, all patients were initially treated with INTRON A 3 million IU TIW subcutaneously for 24 weeks (run-in-period). Patients who completed the initial 24-week treatment period were then randomly assigned to receive no further treatment, or to receive 3 million IU TIW for an additional 48 weeks. In Study 2, patients who met the entry criteria were randomly assigned to receive INTRON A 3 million IU TIW subcutaneously for 24 weeks or to receive INTRON A 3 million IU TIW subcutaneously for 96 weeks. In both studies, patient follow-up was variable and some data collection was retrospective.

Results show that longer durations of INTRON A therapy improved the sustained response rate (see TABLE 2). In patients with complete responses (CR) to INTRON A therapy after 6 months of treatment (149/352 [42%]), responses were less often sustained if drug was discontinued (21/70 [30%]) than if it was continued for 18 to 24 months (44/79 [56%]). Of all patients randomized, the sustained response rate in the patients receiving 18 or 24 months of therapy was 22% and 26%, respectively, in the two trials. In patients who did not have a CR by 6 months, additional therapy did not result in significantly more responses, since almost all patients who responded to therapy did so within the first 16 weeks of treatment.

A subset (less than 50%) of patients from the combined extended dosing studies had liver biopsies performed both before and after INTRON A treatment. Improvement in necroinflammatory activity as assessed retrospectively by the Knodell (Study 1) and Scheuer (Study 2) Histology Activity Indices was observed in both studies. A higher number of patients (58%, 45/78) improved with extended therapy than with shorter (6 months) therapy (38%, 34/89) in this subset.

Combination treatment with INTRON A and REBETOL[®] (ribavirin USP) provided a significant reduction in virologic load and improved histologic response in adult patients with compensated liver disease who were treatment-naïve or had relapsed following therapy with alpha interferon alone; pediatric patients previously untreated with alpha interferon experienced a sustained virologic response. See REBETOL prescribing information for additional information.

Chronic Hepatitis B

Adults

The safety and efficacy of INTRON A in the treatment of chronic hepatitis B were evaluated in three clinical trials in which INTRON A doses of 30 to 35 million IU per week were administered subcutaneously (SC), as either 5 million IU daily (QD), or 10 million IU three times a week (TIW) for 16 weeks versus no treatment. All patients were 18 years of age or older with compensated liver disease, and had chronic hepatitis B virus (HBV) infection (serum HBsAg positive for at least 6 months) and HBV replication (serum HBeAg positive). Patients were also serum HBV-DNA positive, an additional indicator of HBV replication, as measured by a research assay.^{7,8} All patients had elevated serum alanine aminotransferase (ALT) and liver biopsy findings compatible with the diagnosis of chronic hepatitis. Patients with the presence of antibody to human immunodeficiency virus (anti-HIV) or antibody to hepatitis delta virus (anti-HDV) in the serum were excluded from the studies.

Virologic response to treatment was defined in these studies as a loss of serum markers of HBV replication (HBeAg and HBV DNA). Secondary parameters of response included loss of serum HBsAg, decreases in serum ALT, and improvement in liver histology.

In each of two randomized controlled studies, a significantly greater proportion of INTRON A-treated patients exhibited a virologic response compared with untreated control patients (see TABLE 3). In a third study without a concurrent control group, a similar response rate to INTRON A

therapy was observed. Pretreatment with prednisone, evaluated in two of the studies, did not improve the response rate and provided no additional benefit.

The response to INTRON A therapy was durable. No patient responding to INTRON A therapy at a dose of 5 million IU QD or 10 million IU TIW relapsed during the follow-up period, which ranged from 2 to 6 months after treatment ended. The loss of serum HBeAg and HBV DNA was maintained in 100% of 19 responding patients followed for 3.5 to 36 months after the end of therapy.

In a proportion of responding patients, loss of HBeAg was followed by the loss of HBsAg. HBsAg was lost in 27% (4/15) of patients who responded to INTRON A therapy at a dose of 5 million IU QD, and 35% (8/23) of patients who responded to 10 million IU TIW. No untreated control patient lost HBsAg in these studies.

In an ongoing study to assess the long-term durability of virologic response, 64 patients responding to INTRON A therapy have been followed for 1.1 to 6.6 years after treatment; 95% (61/64) remain serum HBeAg negative, and 49% (30/61) lost serum HBsAg.

INTRON A therapy resulted in normalization of serum ALT in a significantly greater proportion of treated patients compared to untreated patients in each of two controlled studies (see TABLE 4). In a third study without a concurrent control group, normalization of serum ALT was observed in 50% (12/24) of patients receiving INTRON A therapy.

Virologic response was associated with a reduction in serum ALT to normal or near normal (less than or equal to $1.5 \times$ the upper limit of normal) in 87% (13/15) of patients responding to INTRON A therapy at 5 million IU QD, and 100% (23/23) of patients responding to 10 million IU TIW.

Improvement in liver histology was evaluated in Studies 1 and 3 by comparison of pretreatment and 6-month post-treatment liver biopsies using the semiquantitative Knodell Histology Activity Index.⁹ No statistically significant difference in liver histology was observed in treated patients compared to control patients in Study 1. Although statistically significant histological improvement from baseline was observed in treated patients in Study 3 ($P \le 0.01$), there was no control group for comparison. Of those patients exhibiting a virologic response following treatment with 5 million IU QD or 10 million IU TIW, histological improvement was observed in 85% (17/20) compared to 36% (9/25) of patients who were not virologic responders. The histological improvement was due primarily to decreases in severity of necrosis, degeneration, and inflammation in the periportal, lobular, and portal regions of the liver (Knodell Categories I + II + III). Continued histological improvement was observed in four responding patients who lost serum HBsAg and were followed 2 to 4 years after the end of INTRON A therapy.¹⁰

Pediatrics

The safety and efficacy of INTRON A in the treatment of chronic hepatitis B was evaluated in one randomized controlled trial of 149 patients ranging from 1 years of age. Seventy-two patients were treated with 3 million IU/m^2 of INTRON A therapy administered subcutaneously three times a week (TIW) for 1 week; the dose was then escalated to 6 million IU/m^2 TIW for a minimum of 16 weeks up to 24 weeks. The maximum weekly dosage was 10 million IU TIW. Seventy-seven patients were untreated controls. Study entry and response criteria were identical to those described in the adult patient population.

Patients treated with INTRON A therapy had a better response (loss of HBV DNA and HBeAg at 24 weeks of follow-up) compared to the untreated controls (24% [17/72] versus 10% [8/77] *P*=0.05). Sixteen of the 17 responders treated with INTRON A therapy remained HBV DNA and HBeAg negative and had a normal serum ALT 12 to 24 months after completion of treatment. Serum HBsAg became negative in 7 out of 17 patients who responded to INTRON A therapy. None of the control patients who had an HBV DNA and HBeAg response became HBsAg negative. At 24 weeks of follow-up, normalization of serum ALT was similar in patients treated with INTRON A therapy (17%, 12/72) and in untreated control patients (16%, 12/77). Patients with a baseline HBV DNA less than 100 pg/mL were more likely to respond to INTRON A therapy than were patients with a baseline HBV DNA greater than 100 pg/mL (35% versus 9%, respectively). Patients who contracted hepatitis B through maternal vertical transmission had lower response rates than those who contracted the disease by other means (5% versus 31%, respectively). There was no evidence that the effects on HBV DNA and HBeAg were limited to specific subpopulations based on age, gender, or race.

	<u>30 million IU/m² TIW, SC and 35 million IU QD, SC</u>							
	Asymp	otomatic	Sympt	omatic				
CD4<200	4/14	(29%)	0/19	(0%)				
200≤CD4≤400	6/12	(50%)	0/5	(0%)				
			} 58%					
CD4>400	5/7	(71%)	0/0	(0%)				

TABLE 1 RESPONSE BY BASELINE CD4 COUNT^{*} IN AIDS-RELATED KS PATIENTS

* Data for CD4, and asymptomatic and symptomatic classification were not available for all patients.

TABLE 2 SUSTAINED ALT RESPONSE RATE VERSUS DURATION OF THERAPY IN CHRONIC HEPATITIS C PATIENTS INTRON A 3 Million IU TIW

	<u>Treatme</u>	<u>nt Group[*] - Number of Patients</u>	<u>(%)</u>
Study Number	INTRON A 3 million IU 24 weeks of treatment	INTRON A 3 million IU 72 or 96 weeks of treatment [†]	Difference (Extended — 24 weeks) (95% CI) [‡]
	ALT response at t	he end of follow-up	
1	12/101 (12%)	23/104 (22%)	10% (-3, 24)
2	9/67 (13%)	21/80 (26%)	13% (-4, 30)
Combined Studies	21/168 (12.5%)	44/184 (24%)	11.4% (2, 21)
	ALT response at th	ne end of treatment	

* Intent-to-treat groups.

[†] Study 1: 72 weeks of treatment; Study 2: 96 weeks of treatment.

[‡] Confidence intervals adjusted for multiple comparisons due to 3 treatment arms in the study.

	<u>Treatment Group[*] - Number of Patients (%)</u>						
Study Number	INTRON A 3 million IU 24 weeks of treatment	INTRON A 3 million IU 72 or 96 weeks of treatment [†]	Difference (Extended — 24 weeks) (95% CI) [‡]				
1	40/101 (40%)	51/104 (49%)					
2	32/67 (48%)	35/80 (44%)					

* Intent-to-treat groups.

[†] Study 1: 72 weeks of treatment; Study 2: 96 weeks of treatment.

[‡] Confidence intervals adjusted for multiple comparisons due to 3 treatment arms in the study.

TABLE 3 VIROLOGIC RESPONSE^{*} IN CHRONIC HEPATITIS B PATIENTS

	<u>Treatment Group[‡] - Number of Patients (%)</u>												
Study Number	-	5 million IU D	-	10 million IU W	Untreate	d Controls	P[‡] Value						
17	15/38	(39%)			3/42	(7%)	0.0009						
2			10/24	(42%)	1/22	(5%)	0.005						
38			13/24 <mark>\$</mark>	(54%)	2/27	(7%) <mark>\$</mark>	NA§						
All Studies	15/38	(39%)	23/48	(48%)	6/91	(7%)							

* Loss of HBeAg and HBV DNA by $\overline{6}$ months post-therapy.

[†] Patients pretreated with prednisone not shown.

INTRON A treatment group versus untreated control.

§ Untreated control patients evaluated after 24-week observation period. A subgroup subsequently received INTRON A
therapy. A direct comparison is not applicable (NA).

TABLE 4 ALT RESPONSES^{*} IN CHRONIC HEPATITIS B PATIENTS

		<u>Treatme</u>	nt Group - Ni	umber of Patie	<u>nts (%)</u>		
Study Number	-	5 million IU D	-	10 million IU W	Untreated	d Controls	P [†] Value
1	16/38	(42%)			8/42	(19%)	0.03
2			10/24	(42%)	1/22	(5%)	0.0034
3			12/24‡	(50%)	2/27	(7%)‡	NA [‡]
All Studies	16/38	(42%)	22/48	(46%)	11/91	(12%)	

* Reduction in serum ALT to normal by 6 months post-therapy.

[†] INTRON A treatment group versus untreated control.

[‡] Untreated control patients evaluated after 24-week observation period. A subgroup subsequently received INTRON A therapy. A direct comparison is not applicable (NA).

INDICATIONS AND USAGE

Hairy Cell Leukemia

INTRON® A is indicated for the treatment of patients 18 years of age or older with hairy cell leukemia.

Malignant Melanoma

INTRON A is indicated as adjuvant to surgical treatment in patients 18 years of age or older with malignant melanoma who are free of disease but at high risk for systemic recurrence, within 56 days of surgery.

Follicular Lymphoma

INTRON A is indicated for the initial treatment of clinically aggressive (see Clinical Pharmacology) follicular Non-Hodgkin's Lymphoma in conjunction with anthracycline-containing combination chemotherapy in patients 18 years of age or older. Efficacy of INTRON A therapy in patients with low-grade, low-tumor burden follicular Non-Hodgkin's Lymphoma has not been demonstrated.

Condylomata Acuminata

INTRON A is indicated for intralesional treatment of selected patients 18 years of age or older with condylomata acuminata involving external surfaces of the genital and perianal areas (see **DOSAGE AND ADMINISTRATION**).

The use of this product in adolescents has not been studied.

AIDS-Related Kaposi's Sarcoma

INTRON A is indicated for the treatment of selected patients 18 years of age or older with AIDS-Related Kaposi's Sarcoma. The likelihood of response to INTRON A therapy is greater in patients who are without systemic symptoms, who have limited lymphadenopathy and who have a relatively intact immune system as indicated by total CD4 count.

Chronic Hepatitis C

INTRON® A Interferon alfa-2b, recombinant

INTRON A is indicated for the treatment of chronic hepatitis C in patients 18 years of age or older with compensated liver disease who have a history of blood or blood-product exposure and/or are HCV antibody positive. Studies in these patients demonstrated that INTRON A therapy can produce clinically meaningful effects on this disease, manifested by normalization of serum alanine aminotransferase (ALT) and reduction in liver necrosis and degeneration.

A liver biopsy should be performed to establish the diagnosis of chronic hepatitis. Patients should be tested for the presence of antibody to HCV. Patients with other causes of chronic hepatitis, including autoimmune hepatitis, should be excluded. Prior to initiation of INTRON A therapy, the physician should establish that the patient has compensated liver disease. The following patient entrance criteria for compensated liver disease were used in the clinical studies and should be considered before INTRON A treatment of patients with chronic hepatitis C:

- No history of hepatic encephalopathy, variceal bleeding, ascites, or other clinical signs of decompensation
- Bilirubin Less than or equal to 2 mg/dLAlbumin Stable and within normal limits
- Prothrombin Time Less than 3 seconds prolonged
- WBC Greater than or equal to 3000/mm³
- Platelets Greater than or equal to 70,000/mm³

Serum creatinine should be normal or near normal.

Prior to initiation of INTRON A therapy, CBC and platelet counts should be evaluated in order to establish baselines for monitoring potential toxicity. These tests should be repeated at Weeks 1 and 2 following initiation of INTRON A therapy, and monthly thereafter. Serum ALT should be evaluated at approximately 3-month intervals to assess response to treatment (see **DOSAGE AND ADMINISTRATION**).

Patients with preexisting thyroid abnormalities may be treated if thyroid-stimulating hormone (TSH) levels can be maintained in the normal range by medication. TSH levels must be within normal limits upon initiation of INTRON A treatment and TSH testing should be repeated at 3 and 6 months (see **PRECAUTIONS, Laboratory Tests**).

INTRON A in combination with REBETOL[®] is indicated for the treatment of chronic hepatitis C in patients 3 years of age and older with compensated liver disease previously untreated with alpha interferon therapy and in patients 18 years of age and older who have relapsed following alpha interferon therapy. See REBETOL prescribing information for additional information.

Chronic Hepatitis B

INTRON A is indicated for the treatment of chronic hepatitis B in patients 1 year of age or older with compensated liver disease. Patients who have been serum HBsAg positive for at least 6 months and have evidence of HBV replication (serum HBeAg positive) with elevated serum ALT are candidates for treatment. Studies in these patients demonstrated that INTRON A therapy can produce virologic remission of this disease (loss of serum HBeAg) and normalization of serum aminotransferases. INTRON A therapy resulted in the loss of serum HBsAg in some responding patients.

Prior to initiation of INTRON A therapy, it is recommended that a liver biopsy be performed to establish the presence of chronic hepatitis and the extent of liver damage. The physician should establish that the patient has compensated liver disease. The following patient entrance criteria for compensated liver disease were used in the clinical studies and should be considered before INTRON A treatment of patients with chronic hepatitis B:

• No history of hepatic encephalopathy, variceal bleeding, ascites, or other signs of clinical decompensation

• Bilirubin	Normal
Albumin	Stable and within normal limits
Prothrombin Time	<i>Adults</i> less than 3 seconds prolonged <i>Pediatrics</i> less than or equal to 2 seconds prolonged
• WBC	Greater than or equal to 4000/mm ³
• Platelets	Adults greater than or equal to $100,000/\text{mm}^3$ Pediatrics greater than or equal to $150,000/\text{mm}^3$

Patients with causes of chronic hepatitis other than chronic hepatitis B or chronic hepatitis C should not be treated with INTRON A. CBC and platelet counts should be evaluated prior to initiation of INTRON A therapy in order to establish baselines for monitoring potential toxicity. These tests should be repeated at treatment Weeks 1, 2, 4, 8, 12, and 16. Liver function tests, including serum ALT, albumin, and bilirubin, should be evaluated at treatment Weeks 1, 2, 4, 8, 12, and 16. HBeAg, HBsAg, and ALT should be evaluated at the end of therapy, as well as 3- and 6-months post-therapy, since patients may become virologic responders during the 6-month period following the end of treatment. In clinical studies in adults, 39% (15/38)

of responding patients lost HBeAg 1 to 6 months following the end of INTRON A therapy. Of responding patients who lost HBsAg, 58% (7/12) did so 1 to 6 months post-treatment.

A transient increase in ALT greater than or equal to 2 times baseline value (flare) can occur during INTRON A therapy for chronic hepatitis B. In clinical trials in adults and pediatrics, this flare generally occurred 8 to 12 weeks after initiation of therapy and was more frequent in responders (*adults* 63%, 24/38; *pediatrics* 59%, 10/17) than in nonresponders (*adults* 27%, 13/48; *pediatrics* 35%, 19/55). However, in adults and pediatrics, elevations in bilirubin greater than or equal to 3 mg/dL (greater than or equal to 2 times ULN) occurred infrequently (*adults* 2%, 2/86; *pediatrics* 3%, 2/72) during therapy. When ALT flare occurs, in general, INTRON A therapy should be continued unless signs and symptoms of liver failure are observed. During ALT flare, clinical symptomatology and liver function tests including ALT, prothrombin time, alkaline phosphatase, albumin, and bilirubin, should be monitored at approximately 2-week intervals (see WARNINGS).

CONTRAINDICATIONS

INTRON[®] A is contraindicated in patients with:

- · Hypersensitivity to interferon alpha or any component of the product
- Autoimmune hepatitis
- Decompensated liver disease

INTRON A and REBETOL[®] combination therapy is additionally contraindicated in:

- Patients with hypersensitivity to ribavirin or any other component of the product
- Women who are pregnant
- Men whose female partners are pregnant
- Patients with hemoglobinopathies (e.g., thalassemia major, sickle cell anemia)
- Patients with creatinine clearance less than 50 mL/min.

See REBETOL prescribing information for additional information.

WARNINGS

General

Moderate to severe adverse experiences may require modification of the patient's dosage regimen, or in some cases termination of INTRON[®] A therapy. Because of the fever and other "flu-like" symptoms associated with INTRON A administration, it should be used cautiously in patients with debilitating medical conditions, such as those with a history of pulmonary disease (e.g., chronic obstructive pulmonary disease) or diabetes mellitus prone to ketoacidosis. Caution should also be observed in patients with coagulation disorders (e.g., thrombophlebitis, pulmonary embolism) or severe myelosuppression.

Cardiovascular Disorders

INTRON A therapy should be used cautiously in patients with a history of cardiovascular disease. Those patients with a history of myocardial infarction and/or previous or current arrhythmic disorder who require INTRON A therapy should be closely monitored (see **PRECAUTIONS**, **Laboratory Tests**). Cardiovascular adverse experiences, which include hypotension, arrhythmia, or tachycardia of 150 beats per minute or greater, and rarely, cardiomyopathy and myocardial infarction have been observed in some INTRON A-treated patients. Some patients with these adverse events had no history of cardiovascular disease. Transient cardiomyopathy was reported in approximately 2% of the AIDS-Related Kaposi's Sarcoma patients treated with INTRON A. Hypotension may occur during INTRON A administration, or up to 2 days post-therapy, and may require supportive therapy including fluid replacement to maintain intravascular volume.

Supraventricular arrhythmias occurred rarely and appeared to be correlated with preexisting conditions and prior therapy with cardiotoxic agents. These adverse experiences were controlled by modifying the dose or discontinuing treatment, but may require specific additional therapy.

Cerebrovascular Disorders

Ischemic and hemorrhagic cerebrovascular events have been observed in patients treated with interferon alpha-based therapies, including INTRON A. Events occurred in patients with few or no reported risk factors for stroke, including patients less than 45 years of age. Because these are spontaneous reports, estimates of frequency cannot be made and a causal relationship between interferon alpha-based therapies and these events is difficult to establish.

Neuropsychiatric Disorders

DEPRESSION AND SUICIDAL BEHAVIOR INCLUDING SUICIDAL IDEATION, SUICIDAL ATTEMPTS, AND COMPLETED SUICIDES, HOMICIDAL IDEATION, AND AGGRESSIVE BEHAVIOR SOMETIMES DIRECTED TOWARDS OTHERS, HAVE BEEN REPORTED IN ASSOCIATION WITH TREATMENT WITH ALPHA INTERFERONS, INCLUDING INTRON A THERAPY. If patients develop psychiatric problems, including clinical depression, it is recommended that the patients be carefully monitored during treatment and in the 6-month follow-up period.

INTRON A should be used with caution in patients with a history of psychiatric disorders. INTRON A therapy should be discontinued for any patient developing severe psychiatric disorder during treatment. Obtundation and coma have also been observed in some patients, usually elderly, treated at higher doses. While these effects are usually rapidly reversible upon discontinuation of therapy, full resolution of symptoms has taken up to 3 weeks in a few severe episodes. If psychiatric symptoms persist or worsen, or suicidal or homicidal ideation or aggressive behavior towards others is identified, discontinue treatment with INTRON A and follow the patient closely, with psychiatric intervention as appropriate. Narcotics, hypnotics, or sedatives may be used concurrently with caution and patients should be closely monitored until the adverse effects have resolved. Suicidal ideation or attempts occurred more frequently among pediatric patients, primarily adolescents, compared to adult patients (2.4% versus 1%) during treatment and off-therapy follow-up. Cases of encephalopathy have also been observed in some patients, usually elderly, treated with higher doses of INTRON A.

Treatment with interferons may be associated with exacerbated symptoms of psychiatric disorders in patients with co-occurring psychiatric and substance use disorders. If treatment with interferons is initiated in patients with prior history or existence of psychiatric condition or with a history of substance use disorders, treatment considerations should include the need for drug screening and periodic health evaluation, including psychiatric symptom monitoring. Early intervention for re-emergence or development of neuropsychiatric symptoms and substance use is recommended.

Bone Marrow Toxicity

INTRON A therapy suppresses bone marrow function and may result in severe cytopenias including aplastic anemia. It is advised that complete blood counts (CBC) be obtained pretreatment and monitored routinely during therapy (see **PRECAUTIONS, Laboratory Tests**). INTRON A therapy should be discontinued in patients who develop severe decreases in neutrophil (less than $0.5 \times 10^9/L$) or platelet counts (less than $25 \times 10^9/L$) (see **DOSAGE AND ADMINISTRATION, Guidelines for Dose Modification**).

Ophthalmologic Disorders

Decrease or loss of vision, retinopathy including macular edema, retinal artery or vein thrombosis, retinal hemorrhages and cotton wool spots; optic neuritis, papilledema, and serous retinal detachment may be induced or aggravated by treatment with interferon alfa-2b or other alpha interferons. All patients should receive an eye examination at baseline. Patients with preexisting ophthalmologic disorders (e.g., diabetic or hypertensive retinopathy) should receive periodic ophthalmologic exams during interferon alpha treatment. Any patient who develops ocular symptoms should receive a prompt and complete eye examination. Interferon alfa-2b treatment should be discontinued in patients who develop new or worsening ophthalmologic disorders.

Endocrine Disorders

Infrequently, patients receiving INTRON A therapy developed thyroid abnormalities, either hypothyroid or hyperthyroid. The mechanism by which INTRON A may alter thyroid status is unknown. Patients with preexisting thyroid abnormalities whose thyroid function cannot be maintained in the normal range by medication should not be treated with INTRON A. Prior to initiation of INTRON A therapy, serum TSH should be evaluated. Patients developing symptoms consistent with possible thyroid dysfunction during the course of INTRON A therapy should have their thyroid function evaluated and appropriate treatment instituted. Therapy should be discontinued for patients developing thyroid abnormalities during treatment whose thyroid function cannot be normalized by medication. Discontinuation of INTRON A therapy has not always reversed thyroid dysfunction occurring during treatment. Diabetes mellitus has been observed in patients treated with alpha interferons. Patients with these conditions who cannot be effectively treated by medication should not begin INTRON A therapy. Patients who develop these conditions during treatment and cannot be controlled with medication should not continue INTRON A therapy.

Gastrointestinal Disorders

Hepatotoxicity, including fatality, has been observed in interferon alpha-treated patients, including those treated with INTRON A. INTRON A increases the risk of hepatic decompensation and death in patients with cirrhosis. Any patient developing liver function abnormalities during treatment should be monitored closely and if appropriate, treatment should be discontinued.

Pulmonary Disorders

Dyspnea, pulmonary infiltrates, pneumonia, bronchiolitis obliterans, interstitial pneumonitis, pulmonary hypertension, and sarcoidosis, some resulting in respiratory failure and/or patient deaths, may be induced or aggravated by INTRON A or other alpha interferons. Recurrence of respiratory failure has been observed with interferon rechallenge. The etiologic explanation for these pulmonary findings has yet to be established. Any patient developing fever, cough, dyspnea, or other respiratory symptoms should have a chest X-ray taken. If the chest X-ray shows pulmonary infiltrates or there is evidence of pulmonary function impairment, the patient should be closely monitored, and, if appropriate, interferon alpha treatment should be discontinued. While this has been reported more often in patients with chronic hepatitis C treated with interferon alpha, it has also been reported in patients with oncologic diseases treated with interferon alpha.

Autoimmune Disorders

Rare cases of autoimmune diseases including thrombocytopenia, vasculitis, Raynaud's phenomenon, rheumatoid arthritis, lupus erythematosus, and rhabdomyolysis have been observed in patients treated with alpha interferons, including patients treated with INTRON A. In very rare cases the event resulted in fatality. The mechanism by which these events developed and their relationship to interferon alpha therapy is not clear. Any patient developing an autoimmune disorder during treatment should be closely monitored and, if appropriate, treatment should be discontinued.

Human Albumin

The powder formulations of this product contain albumin, a derivative of human blood. Based on effective donor screening and product manufacturing processes, it carries an extremely remote risk for transmission of viral diseases. A theoretical risk for transmission of Creutzfeldt-Jakob disease (CJD) also is considered extremely remote. No cases of transmission of viral diseases or CJD have ever been identified for albumin.

AIDS-Related Kaposi's Sarcoma

INTRON A therapy should not be used for patients with rapidly progressive visceral disease (see **CLINICAL PHARMACOLOGY**). Also of note, there may be synergistic adverse effects between INTRON A and zidovudine. Patients receiving concomitant zidovudine have had a higher incidence of neutropenia than that expected with zidovudine alone. Careful monitoring of the WBC count is indicated in all patients who are myelosuppressed and in all patients receiving other myelosuppressive medications. The effects of INTRON A when combined with other drugs used in the treatment of AIDS-related disease are unknown.

Chronic Hepatitis C and Chronic Hepatitis B

Patients with decompensated liver disease, autoimmune hepatitis or a history of autoimmune disease, and patients who are immunosuppressed transplant recipients should not be treated with INTRON A. There are reports of worsening liver disease, including jaundice, hepatic encephalopathy, hepatic failure, and death following INTRON A therapy in such patients. Therapy should be discontinued for any patient developing signs and symptoms of liver failure.

Chronic hepatitis B patients with evidence of decreasing hepatic synthetic functions, such as decreasing albumin levels or prolongation of prothrombin time, who nevertheless meet the entry criteria to start therapy, may be at increased risk of clinical decompensation if a flare of aminotransferases occurs during INTRON A treatment. In such patients, if increases in ALT occur during INTRON A therapy for chronic hepatitis B, they should be followed carefully, including close monitoring of clinical symptomatology and liver function tests including ALT, prothrombin time, alkaline phosphatase, albumin, and bilirubin. In considering these patients for INTRON A therapy, the potential risks must be evaluated against the potential benefits of treatment.

Peripheral Neuropathy

Peripheral neuropathy has been reported when alpha interferons were given in combination with telbivudine. In one clinical trial, an increased risk and severity of peripheral neuropathy was observed with the combination use of telbivudine and pegylated interferon alfa-2a as compared to telbivudine alone. The safety and efficacy of telbivudine in combination with interferons for the treatment of chronic hepatitis B has not been demonstrated.

Use with Ribavirin (see also REBETOL® prescribing information)

REBETOL may cause birth defects and/or death of the unborn child. REBETOL therapy should not be started until a report of a negative pregnancy test has been obtained immediately prior to planned initiation of therapy. Patients should use at least two forms of contraception and have monthly pregnancy tests (see **CONTRAINDICATIONS** and **PRECAUTIONS**, **Information for Patients**).

Combination treatment with INTRON A and REBETOL was associated with hemolytic anemia. Hemoglobin less than 10 g/dL was observed in approximately 10% of adult and pediatric patients in clinical trials. Anemia occurred within 1 to 2 weeks of initiation of ribavirin therapy. Combination treatment with INTRON A and REBETOL should **not** be used in patients with creatinine clearance less than 50 mL/min. See REBETOL prescribing information for additional information.

PRECAUTIONS

General

Acute serious hypersensitivity reactions (e.g., urticaria, angioedema, bronchoconstriction, anaphylaxis) have been observed rarely in INTRON[®] A-treated patients; if such an acute reaction develops, the drug should be discontinued immediately and appropriate medical therapy instituted. Transient rashes have occurred in some patients following injection, but have not necessitated treatment interruption.

While fever may be related to the flu-like syndrome reported commonly in patients treated with interferon, other causes of persistent fever should be ruled out.

There have been reports of interferon, including INTRON A, exacerbating preexisting psoriasis and sarcoidosis as well as development of new sarcoidosis. Therefore, INTRON A therapy should be used in these patients only if the potential benefit justifies the potential risk.

Variations in dosage, routes of administration, and adverse reactions exist among different brands of interferon. Therefore, do not use different brands of interferon in any single treatment regimen.

Triglycerides

Elevated triglyceride levels have been observed in patients treated with interferons, including INTRON A therapy. Elevated triglyceride levels should be managed as clinically appropriate. Hypertriglyceridemia may result in pancreatitis. Discontinuation of INTRON A therapy should be considered for patients with persistently elevated triglycerides (e.g., triglycerides greater than 1000 mg/dL) associated with symptoms of potential pancreatitis, such as abdominal pain, nausea, or vomiting.

Drug Interactions

Interactions between INTRON A and other drugs have not been fully evaluated. Caution should be exercised when administering INTRON A therapy in combination with other potentially myelosuppressive agents such as zidovudine. Concomitant use of alpha interferon and theophylline decreases theophylline clearance, resulting in a 100% increase in serum theophylline levels.

Information for Patients

Patients receiving INTRON A alone or in combination with REBETOL[®] should be informed of the risks and benefits associated with treatment and should be instructed on proper use of the product. To supplement your discussion with a patient, you may wish to provide patients with a copy of the **MEDICATION GUIDE**.

Patients should be informed of, and advised to seek medical attention for, symptoms indicative of serious adverse reactions associated with this product. Such adverse reactions may include depression (suicidal ideation), cardiovascular (chest pain), ophthalmologic toxicity (decrease in/or loss of vision), pancreatitis or colitis (severe abdominal pain), and cytopenias (high persistent fevers, bruising, dyspnea). Patients should be advised that some side effects such as fatigue and decreased concentration might interfere with the ability to perform certain tasks. Patients who are taking INTRON A in combination with REBETOL must be thoroughly informed of the risks to a fetus. Female patients and female partners of male patients must be told to use two forms of birth control during treatment and for six months after therapy is discontinued (see MEDICATION GUIDE).

Patients should be advised to remain well hydrated during the initial stages of treatment and that use of an antipyretic may ameliorate some of the flulike symptoms.

If a decision is made to allow a patient to self-administer INTRON A, they should be instructed, based on their treatment, if they should inject a dose of INTRON[®] A subcutaneously or intramuscularly. If it is too difficult for them to inject themselves, they should be instructed to ask someone who has been trained to give the injection to them. Patients should be instructed on the importance of site selection for self-administering the injection, as well as the importance on rotating the injection sites. A puncture resistant container for the disposal of needles and syringes should be supplied. Patients self-administering INTRON A should be instructed on the proper disposal of needles and syringes and cautioned against reuse.

Patients should be instructed that the Sterile Water for Injection vial supplied with Intron A Powder for Injection contains an excess amount of diluent (5 mL) and only 1 mL should be withdrawn to reconstitute Intron A Powder for Injection. The vial of Sterile Water for Injection is intended for single use only. Discard the unused portion of sterile water. Do not save or reuse.

Dental and Periodontal Disorders

Dental and periodontal disorders have been reported in patients receiving ribavirin and interferon combination therapy. In addition, dry mouth could have a damaging effect on teeth and mucous membranes of the mouth during long-term treatment with the combination of REBETOL and interferon alfa-2b. Patients should brush their teeth thoroughly twice daily and have regular dental examinations. In addition, some patients may experience vomiting. If this reaction occurs, they should be advised to rinse out their mouth thoroughly afterwards.

Laboratory Tests

In addition to those tests normally required for monitoring patients, the following laboratory tests are recommended for all patients on INTRON A therapy, prior to beginning treatment and then periodically thereafter.

- Standard hematologic tests including hemoglobin, complete and differential white blood cell counts, and platelet count.
- Blood chemistries electrolytes, liver function tests, and TSH.
- Monitor hepatic function with serum bilirubin, ALT (alanine transaminase), AST (aspartate aminotransferase), alkaline phosphatase, and LDH (lactate dehydrogenase) at 2, 8 and 12 weeks following initiation of INTRON A, then every 6 months while receiving INTRON A. Permanently discontinue INTRON A for evidence of severe (Grade 3) hepatic injury or hepatic decompensation (Child-Pugh score >6 [class B and C]).

Those patients who have preexisting cardiac abnormalities and/or are in advanced stages of cancer should have electrocardiograms taken prior to and during the course of treatment.

Mild-to-moderate leukopenia and elevated serum liver enzyme (SGOT) levels have been reported with intralesional administration of INTRON A (see **ADVERSE REACTIONS**); therefore, the monitoring of these laboratory parameters should be considered.

Baseline chest X-rays are suggested and should be repeated if clinically indicated.

For malignant melanoma patients, differential WBC count and liver function tests should be monitored weekly during the induction phase of therapy and monthly during the maintenance phase of therapy.

For specific recommendations in chronic hepatitis C and chronic hepatitis B, see INDICATIONS AND USAGE.

Carcinogenesis, Mutagenesis, Impairment of Fertility

Studies with INTRON A have not been performed to determine carcinogenicity.

Interferon may impair fertility. In studies of interferon administration in nonhuman primates, menstrual cycle abnormalities have been observed. Decreases in serum estradiol and progesterone concentrations have been reported in women treated with human leukocyte interferon.¹² Therefore, fertile women should not receive INTRON A therapy unless they are using effective contraception during the therapy period. INTRON A therapy should be used with caution in fertile men.

Mutagenicity studies have demonstrated that INTRON A is not mutagenic.

Studies in mice (0.1, 1.0 million IU/day), rats (4, 20, 100 million IU/kg/day), and cynomolgus monkeys (1.1 million IU/kg/day; 0.25, 0.75, 2.5 million IU/kg/day) injected with INTRON A for up to 9 days, 3 months, and 1 month, respectively, have revealed no evidence of toxicity. However, in cynomolgus monkeys (4, 20, 100 million IU/kg/day) injected daily for 3 months with INTRON A, toxicity was observed at the mid and high doses and mortality was observed at the high dose.

However, due to the known species-specificity of interferon, the effects in animals are unlikely to be predictive of those in man.

INTRON A in combination with REBETOL should be used with caution in fertile men. See the REBETOL prescribing information for additional information.

Pregnancy

INTRON A has been shown to have abortifacient effects in *Macaca mulatta* (rhesus monkeys) at 15 and 30 million IU/kg (estimated human equivalent of 5 and 10 million IU/kg, based on body surface area adjustment for a 60-kg adult). There are no adequate and well-controlled studies in pregnant women. INTRON A therapy should be used during pregnancy only if the potential benefit justifies the potential risk to the fetus.

See REBETOL prescribing information for additional information. Significant teratogenic and/or embryocidal effects have been demonstrated in all animal species exposed to ribavirin. REBETOL therapy is contraindicated in women who are pregnant and in the male partners of women who are pregnant. See **CONTRAINDICATIONS** and the REBETOL prescribing information.

Ribavirin Pregnancy Registry

A Ribavirin Pregnancy Registry has been established to monitor maternal-fetal outcomes of pregnancies in female patients and female partners of male patients exposed to ribavirin during treatment and for 6 months following cessation of treatment. Physicians and patients are encouraged to report such cases by calling 1-800-593-2214.

Nursing Mothers

It is not known whether this drug is excreted in human milk. However, studies in mice have shown that mouse interferons are excreted into the milk. Because of the potential for serious adverse reactions from the drug in nursing infants, a decision should be made whether to discontinue nursing or to discontinue INTRON A therapy, taking into account the importance of the drug to the mother.

Pediatric Use

General

Safety and effectiveness in pediatric patients have not been established for indications other than chronic hepatitis B and chronic hepatitis C.

Chronic Hepatitis B

Safety and effectiveness in pediatric patients ranging in age from 1 to 17 years have been established based upon one controlled clinical trial (see CLINICAL PHARMACOLOGY, INDICATIONS AND USAGE, and DOSAGE AND ADMINISTRATION, Chronic Hepatitis B Pediatrics).

Chronic Hepatitis C

Safety and effectiveness in pediatric patients ranging in age from 3 to 16 years have been established based upon clinical studies in 118 patients. See REBETOL prescribing information for additional information. Suicidal ideation or attempts occurred more frequently among pediatric patients compared to adult patients (2.4% versus 1%) during treatment and off-therapy follow-up (see WARNINGS, Neuropsychiatric Disorders). During a 48-week course of therapy there was a decrease in the rate of linear growth (mean percentile assignment decrease of 7%) and a decrease in the rate of weight gain (mean percentile assignment decrease of 9%). A general reversal of these trends was noted during the 24-week post-treatment period.

Long-term data in a limited number of patients suggests that combination therapy may induce a growth inhibition that results in reduced final adult height in some patients (see **ADVERSE REACTIONS, Chronic Hepatitis C Pediatrics**).

Geriatric Use

In all clinical studies of INTRON A, including studies as monotherapy and in combination with REBETOL (ribavirin USP) Capsules, only a small percentage of the subjects were aged 65 and over. These numbers were too few to determine if they respond differently from younger subjects except for the clinical trials of INTRON A in combination with REBETOL, where elderly subjects had a higher frequency of anemia (67%) than did younger patients (28%).

In a database consisting of clinical study and postmarketing reports for various indications, cardiovascular adverse events and confusion were reported more frequently in elderly patients receiving INTRON A therapy compared to younger patients.

In general, INTRON A therapy should be administered to elderly patients cautiously, reflecting the greater frequency of decreased hepatic, renal, bone marrow, and/or cardiac function and concomitant disease or other drug therapy. INTRON A is known to be substantially excreted by the kidney, and the risk of adverse reactions to INTRON A may be greater in patients with impaired renal function. Because elderly patients often have decreased renal function, patients should be carefully monitored during treatment, and dose adjustments made based on symptoms and/or laboratory abnormalities (see CLINICAL PHARMACOLOGY and DOSAGE AND ADMINISTRATION).

ADVERSE REACTIONS

General

The adverse experiences listed below were reported to be possibly or probably related to $INTRON^{\textcircled{R}}$ A therapy during clinical trials. Most of these adverse reactions were mild to moderate in severity and were manageable. Some were transient and most diminished with continued therapy.

The most frequently reported adverse reactions were "flu-like" symptoms, particularly fever, headache, chills, myalgia, and fatigue. More severe toxicities are observed generally at higher doses and may be difficult for patients to tolerate.

TREATMENT-RELATED ADVERSE EXPERIENCES BY INDICATION

				<u>Dosing Regim</u> Percentage (%) of		.				
	MALIGNANT MELANOMA	FOLLICULAR LYMPHOMA	HAIRY CELL LEUKEMIA	CONDYLOMATA ACUMINATA	KAPO	ATED	CHRONIC HEPATITIS C [†]		В	EPATITIS
	20 MIU/m ² Induction (IV) 10 MIU/m ² Maintenance (SC)	5 MIU TIW/SC	2 MIU/m ² TIW/SC	1 MIU/lesion	30 MIU/m ² TIW/SC	35 MIU QD/SC	3 MIU TIW	Adu 5 MIU QD	ults 10 MIU TIW	Pediatrics 6 <i>MIU/m²</i> <i>TIW</i>
ADVERSE EXPERIENCE	N=143	N=135	N=145	N=352	N=74	N=29	N=183	N=101	N=78	N=116
<u>Application-Site</u> <u>Disorders</u>			20							
injection site inflammation		1					5	3		
other (≤5%)	burning, injection	n site bleeding, in	jection site pain,	injection site reaction	on (5% in	chronic l	hepatitis B pedi	iatrics), i	tching	

* Dash (--) indicates not reported

[†] Percentages based upon a summary of all adverse events during 18 to 24 months of treatment

[‡] Vomiting was reported with nausea as a single term

§ Includes stomatitis/mucositis

Amnesia was reported with confusion as a single term

Predominantly lethargy

				<u>Dosing Regim</u> Percentage (%) of		•				
		FOLLICULAR LYMPHOMA	HAIRY CELL	CONDYLOMATA ACUMINATA	AII RELA KAPO	DS- ATED	CHRONIC HEPATITIS C [†]	CHRO	NIC HI B	EPATITIS
	20 MIU/m ² Induction (IV) 10 MIU/m ² Maintenance (SC)	5 MIU TIW/SC	2 MIU/m ² TIW/SC	1 MIU/lesion	30 MIU/m ² TIW/SC	35 MIU QD/SC	3 MIU TIW	Adu 5 MIU QD	ults 10 MIU TIW	Pediatrics 6 <i>MIU/m² TIW</i>
ADVERSE EXPERIENCE	N=143	N=135	N=145	N=352	N=74	N=29	N=183	N=101	N=78	N=116
L(< 5%)		in chronic hepatit	is B pediatrics),	emolytic anemia, leu thrombocytopenia (1						
<u>Body as a Whole</u> facial edema		1		<1		10	<1	3	1	<1
weight decrease	3	13	<1	<1	5	3	10	2	5	3
	nonspecific, lymp follicular lympho	bhadenitis, lymph ma), phlebitis sup	adenopathy, mas perficial, scrotal/	ernia, edema, hyperc stitis, periorbital eder penile edema, thirst,	na, poor weaknes	periphera s, weight	l circulation, p	eripheral	edema	(6% in
	extrasystoles, hea	rt valve disorder,	hematoma, hyp	cardiac failure, cardi ertension (9% in chro ud's disease, tachyca	onic hepa	titis C), h	ypotension, pa			
Endocrine	· · · · ·	· ·	· · · · · ·	stia, hyperglycemia,				demia h	vnothvr	oidism
system Disorders (<5%)	virilism	abetes menitus, g	oner, gyneeonia	sua, nypergrycenna,	nyperiny	rotuisiii, i	nyperingiyeen	denna, n	pouryr	Jidisili,
<u>Flu-like</u> S <u>ymptoms</u>										
fever	81	56	68	56	47	55	34	66	86	94
headache	62	21		47						77
			49		36	71	43	61	44	57
chills			39 46		36	21	43	61	44 	57
chills myalgia	54		46	45						
myalgia	54 75	 16	46 39	45 44	 34	 28	 43	 59	 40	 27
myalgia fatigue	54 75 96	 16 8	46 39 61	45 44 18	 34 84	 28 48	 43 23	 59 75	 40 69	 27 71
myalgia fatigue increased	54 75	 16	46 39	45 44	 34	 28	 43	 59	 40	 27
myalgia fatigue increased sweating	54 75 96	16 8 13	46 39 61 8	45 44 18	 34 84	 28 48	 43 23	 59 75 1	 40 69	 27 71
myalgia fatigue increased sweating asthenia	54 75 96 6	 16 8	46 39 61	45 44 18	 34 84 4 11	28 48 21	43 23 4	 59 75 1 5	 40 69 1 15	 27 71 3 5
myalgia fatigue increased sweating asthenia rigors	54 75 96	 16 8 13 63 7	46 39 61 8 7	45 44 18 2	 34 84 4	 28 48 21 	43 23 4 40 16	 59 75 1 5 38	 40 69 1	 27 71 3 5 30
myalgia fatigue increased sweating asthenia	54 75 96 6 2	16 8 13 63	46 39 61 8	45 44 18 2 	 34 84 4 11 30	 28 48 21 14	 43 23 4 40	 59 75 1 5	 40 69 1 15 42	 27 71 3 5
myalgia fatigue increased sweating asthenia rigors arthralgia	54 75 96 6 2 6 23	16 8 13 63 7 8 	46 39 61 8 7 8 12	45 44 18 2 9 9		 28 48 21 14 3 24	 43 23 4 40 16 16 9	 59 75 1 5 38 19 13	 40 69 1 15 42 8 10	 27 71 3 5 30 15 8
myalgia fatigue increased sweating asthenia rigors arthralgia dizziness influenza-like	54 75 96 6 2 6	 16 8 13 63 7 8 18	46 39 61 8 7 8	45 44 18 2 9	 34 84 4 11 30 	 28 48 21 14 3	 43 23 4 40 16 16	 59 75 1 5 38 19	 40 69 1 15 42 8	 27 71 3 5 30 15
myalgia fatigue increased sweating asthenia rigors arthralgia dizziness influenza-like symptoms back pain	54 75 96 6 2 6 23	16 8 13 63 7 8 	46 39 61 8 7 8 12 37 19	45 44 18 2 9 9	 34 84 4 11 30 7 45 1	 28 48 21 14 3 24 79 3	 43 23 4 40 16 16 9	 59 75 1 5 38 19 13	 40 69 1 15 42 8 10	 27 71 3 5 30 15 8
myalgia fatigue increased sweating asthenia rigors arthralgia dizziness influenza-like symptoms back pain dry mouth	54 75 96 6 2 6 23	 16 8 13 63 7 8 18 15 2	46 39 61 8 7 8 12 37	45 44 18 2 9 9	 34 84 4 11 30 7 45	 28 48 21 14 3 24 79	 43 23 4 40 16 16 9 26	 59 75 1 5 38 19 13 5	 40 69 1 15 42 8 10	 27 71 3 5 30 15 8
myalgia fatigue increased sweating asthenia rigors arthralgia dizziness influenza-like symptoms back pain	54 75 96 6 2 6 23 10 	 16 8 13 63 7 8 18 15	46 39 61 8 7 8 12 37 19	45 44 18 2 9 9 9 6	 34 84 4 11 30 7 45 1	 28 48 21 14 3 24 79 3	43 23 4 40 16 16 9 26	 59 75 1 5 38 19 13 5 	 40 69 1 15 42 8 10 	 27 71 3 5 30 15 8
myalgia fatigue increased sweating asthenia rigors arthralgia dizziness influenza-like symptoms back pain dry mouth chest pain malaise	54 75 96 6 2 6 23 10 1	 16 8 13 63 7 8 18 15 2	46 39 61 8 7 8 12 37 19 19	45 44 18 2 9 9 9 6 	 34 84 4 11 30 7 45 1 22	 28 48 21 14 3 24 79 3 28	 43 23 4 40 16 16 9 26 5	 59 75 1 5 38 19 13 5 6	 40 69 1 15 42 8 10 5	 27 71 3 5 30 15 8
myalgia fatigue increased sweating asthenia rigors arthralgia dizziness influenza-like symptoms back pain dry mouth chest pain malaise pain (unspecified)	54 75 96 6 2 6 23 10 1 2 6 15	 16 8 13 63 7 8 18 15 2 8 9	46 39 61 8 7 8 12 37 19 19 9 9 9 19 51 18	45 44 18 2 9 9 9 6 <1 14 3	 34 84 4 11 30 7 45 1 22 1	 28 48 21 14 3 24 79 3 28 28 28	 43 23 4 40 16 16 16 9 26 5 4	 59 75 1 5 38 19 13 5 6 4	 40 69 1 15 42 8 10 5 	 27 71 3 5 30 15 8 <1
myalgia fatigue increased sweating asthenia rigors arthralgia dizziness influenza-like symptoms back pain dry mouth chest pain malaise pain (unspecified) other (<5%)	54 75 96 6 2 6 23 10 1 2 6	 16 8 13 63 7 8 18 15 2 8 9	46 39 61 8 7 8 12 37 19 19 9 9 9 19 51 18	45 44 18 2 9 9 9 6 <1 14 3	 34 84 4 11 30 7 45 1 22 1 5	 28 48 21 14 3 24 79 3 28 28 28 	 43 23 4 40 16 16 16 9 26 5 4 13	 59 75 1 5 38 19 13 5 6 4	 40 69 1 15 42 8 10 5 	 27 71 3 5 30 15 8 <1
myalgia fatigue increased sweating asthenia rigors arthralgia dizziness influenza-like symptoms back pain dry mouth chest pain malaise pain (unspecified)	54 75 96 6 2 6 23 10 1 2 6 15 chest pain subster	 16 8 13 63 7 8 18 15 2 8 9	46 39 61 8 7 8 12 37 19 19 9 9 9 19 51 18	45 44 18 2 9 9 9 6 <1 14 3	 34 84 4 11 30 7 45 1 22 1 5	 28 48 21 14 3 24 79 3 28 28 28 	 43 23 4 40 16 16 16 9 26 5 4 13	 59 75 1 5 38 19 13 5 6 4	 40 69 1 15 42 8 10 5 	 27 71 3 5 30 15 8 <1
myalgia fatigue increased sweating asthenia rigors arthralgia dizziness influenza-like symptoms back pain dry mouth chest pain malaise pain (unspecified) other (<5%) <i>Gastrointestinal</i>	54 75 96 6 2 6 23 10 1 2 6 15 chest pain subster	 16 8 13 63 7 8 18 15 2 8 9	46 39 61 8 7 8 12 37 19 19 9 9 9 19 51 18	45 44 18 2 9 9 9 6 <1 14 3	 34 84 4 11 30 7 45 1 22 1 5	 28 48 21 14 3 24 79 3 28 28 28 	 43 23 4 40 16 16 16 9 26 5 4 13	 59 75 1 5 38 19 13 5 6 4	 40 69 1 15 42 8 10 5 	 27 71 3 5 30 15 8 <1
myalgia fatigue increased sweating asthenia rigors arthralgia dizziness influenza-like symptoms back pain dry mouth chest pain malaise pain (unspecified) other (<5%) <u>Gastrointestinal</u> System Disorders	54 75 96 6 2 6 23 10 1 2 6 15 chest pain subster	 16 8 13 63 7 8 18 15 2 8 9 mal, hyperthermia	46 39 61 8 7 8 12 37 19 19 5 19 19 5 19 19 5 1 8 a, rhinitis, rhinor	45 44 18 2 - 9 9 9 6 <1 14 3 rrhea 2 1		 28 48 21 14 3 24 79 3 28 28 28 3	 43 23 4 40 16 16 16 9 26 5 4 13 	 59 75 1 5 38 19 13 5 6 4 9 	 40 69 1 15 42 8 10 5 6 	 27 71 3 5 30 15 8 <1 3
myalgia fatigue increased sweating asthenia rigors arthralgia dizziness influenza-like symptoms back pain dry mouth chest pain malaise pain (unspecified) other (<5%) <u>Gastrointestinal</u> <u>System Disorderss</u> diarrhea	54 75 96 6 2 6 23 10 1 2 6 15 chest pain subster 35 69 66	 16 8 13 63 7 8 18 15 2 8 9 rnal, hyperthermia 19 21 24	46 39 61 8 7 8 12 37 19 19 41 18 a, rhinitis, rhinor	45 44 18 2 - 9 9 9 6 <1 14 3 rrhea		 28 48 21 14 3 24 79 3 28 28 28 28 3	 43 23 4 40 16 16 16 9 26 5 4 13 13	 59 75 1 5 38 19 13 5 6 4 9 	 40 69 1 15 42 8 10 5 6 8	 27 71 3 5 30 15 8 <1 3 12
myalgia fatigue increased sweating asthenia rigors arthralgia dizziness influenza-like symptoms back pain dry mouth chest pain malaise pain (unspecified) other (<5%) <u>Gastrointestinal</u> <u>System Disorders</u> diarrhea anorexia	54 75 96 6 2 6 23 10 1 2 6 15 chest pain subster 35 69	 16 8 13 63 7 8 18 15 2 8 9 mal, hyperthermia	46 39 61 8 7 8 12 37 19 19 5 19 5 19 5 19 19 5 18 a, rhinitis, rhinor 18 19	45 44 18 2 - 9 9 9 6 <1 14 3 rrhea 2 1		 28 48 21 14 3 24 79 3 28 28 28 3 45 41	 43 23 4 40 16 16 16 9 26 5 4 13 13 14	 59 75 1 5 38 19 13 5 6 4 9 19 43	 40 69 1 15 42 8 10 5 6 8 53	 27 71 3 5 30 15 8 <1 3 12 43
myalgia fatigue increased sweating asthenia rigors arthralgia dizziness influenza-like symptoms back pain dry mouth chest pain malaise pain (unspecified) other (<5%) <u>Gastrointestinal</u> <u>System Disorders</u> diarrhea anorexia nausea	54 75 96 6 2 6 23 10 1 2 6 15 chest pain subster 35 69 66	 16 8 13 63 7 8 18 15 2 8 9 rnal, hyperthermia 19 21 24	46 39 61 8 7 8 12 37 19 19 <1 18 a, rhinitis, rhinor 18 19 21	45 44 18 2 - 9 9 6 <1 14 3 rhea 2 1 17		 28 48 21 14 3 24 79 3 28 28 28 3 45 41 21	 43 23 4 40 16 16 9 26 5 4 13 13 14 19	 59 75 1 5 38 19 13 5 6 4 9 19 43 50	 40 69 1 15 42 8 10 5 6 8 53 33	 27 71 3 5 30 15 8 <1 3 12 43 18

* Dash (--) indicates not reported

[†] Percentages based upon a summary of all adverse events during 18 to 24 months of treatment

[‡] Vomiting was reported with nausea as a single term

§ Includes stomatitis/mucositis

¶ Amnesia was reported with confusion as a single term

Predominantly lethargy

				<u>Dosing Regin</u> Percentage (%) of	<u>nens</u> Patients	*				
		FOLLICULAR LYMPHOMA	HAIRY CELL	CONDYLOMATA ACUMINATA	AI A REL KAP	DS- ATED OSI'S COMA	CHRONIC HEPATITIS C [†]	CHRO	NIC HI B	EPATITIS
								Ad	ults	Pediatric
	20 MIU/m ² Induction (IV) 10 MIU/m ² Maintenance (SC)	5 MIU TIW/SC	2 MIU/m ² TIW/SC	1 MIU/lesion	30 MIU/m ² TIW/SC	235 MIU 2 QD/SC	3 MIU TIW	5 MIU QD	10 MIU TIW	6 MIU/m ² TIW
ADVERSE EXPERIENCE	N=143	N=135	N=145	N=352	N=74	N=29	N=183	N=101	N=78	N=116
vomiting	‡	32	6	2	11	14	8	7	10	27
constipation	1	14	<1		1	10	4	5		2
gingivitis	2 §	7§				14		1		
dyspepsia		2		2	4		7	3	8	3
Liver and Biliary System Disorders	stomatitis ulcerat abnormal hepatic (SGOT/SGPT) (tive, taste loss, tor c function tests, bi elevated SGOT 63	ngue disorder, too liary pain, bilirul 3% in malignant	age, oral leukoplakia oth disorder binemia, hepatitis, in melanoma and 24% tic encephalopathy, l	ncreased in follicu	lactate de ılar lympl	hydrogenase, ii 10ma), jaundice	ncreased	transam	inases
(~570)	(1.570 m chronic	nepatitis CJ, alld V	iery rarery, nepar	ne encephatopatny,	nepatic la	mure, and	ucatii			
<u> </u>										
Musculoskeletal										
<u>Musculoskeletal</u> <u>System Disorders</u>										
<u>Musculoskeletal</u> <u>System Disorders</u> musculoskeletal pain		18 , arthritis aggraval	 ted, arthrosis, bo	 ne disorder, bone pa	 ain, carpa	 l tunnel sv	21 yndrome, hypo	9 reflexia,	1 leg cran	10
Musculoskeletal System Disorders musculoskeletal pain other (<5%) Nervous System and Psychiatric	 arteritis, arthritis	, arthritis aggrava		 ne disorder, bone pa losa, tendinitis, rheu			ndrome, hypo		-	
Musculoskeletal System Disorders musculoskeletal pain other (<5%) Nervous System and Psychiatric Disorders	 arteritis, arthritis	, arthritis aggrava		losa, tendinitis, rheu			ndrome, hypo		-	
Musculoskeletal System Disorders musculoskeletal pain other (<5%) Nervous System and Psychiatric Disorders depression	 arteritis, arthritis muscle atrophy, j	, arthritis aggravat muscle weakness, 9	polyarteritis noc		imatoid a	rthritis, sp	yndrome, hypo oondylitis	reflexia,	leg cran	nps,
Musculoskeletal System Disorders musculoskeletal pain other (<5%) Nervous System and Psychiatric Disorders depression paresthesia impaired	 arteritis, arthritis muscle atrophy, 40	, arthritis aggravat muscle weakness,	polyarteritis noc	losa, tendinitis, rheu 3	imatoid a 9	rthritis, sp 28	yndrome, hypop oondylitis 19	reflexia, 17	leg cran	nps,
Musculoskeletal System Disorders musculoskeletal pain other (<5%) <u>Nervous System</u> and Psychiatric Disorders depression paresthesia impaired concentration	 arteritis, arthritis muscle atrophy, 40	, arthritis aggravat muscle weakness, 9 13 1	polyarteritis noc 6 6 	losa, tendinitis, rheu 3 1	umatoid a 9 3	28 21 14	yndrome, hypos oondylitis 19 5	17 6	leg cran 6 3	4 <1
Musculoskeletal System Disorders musculoskeletal pain other (<5%) <u>Nervous System</u> and Psychiatric Disorders depression paresthesia impaired concentration amnesia	 arteritis, arthritis muscle atrophy, 1 40 13 ¶	, arthritis aggravat muscle weakness, 9 13 1 1	6 6 <5	3 1 <1 	9 3 3 	28 21 14 14	19 5 3 	17 6	leg cran 6 3	4 <1 3
Musculoskeletal System Disorders musculoskeletal pain other (<5%) <u>Nervous System</u> and Psychiatric Disorders depression paresthesia impaired concentration amnesia confusion	 arteritis, arthritis muscle atrophy, r 40 13 	, arthritis aggravat muscle weakness, 9 13 1 1 2	6 6 <5 <5	3 1 <1 4	umatoid a 9 3	28 21 14 14 10	yndrome, hypos oondylitis 19 5	17 6	leg cran 6 3	4 <1
Musculoskeletal System Disorders musculoskeletal pain other (<5%) <u>Nervous System and Psychiatric</u> <u>Disorders</u> depression paresthesia impaired concentration amnesia confusion hypoesthesia	 arteritis, arthritis muscle atrophy, 1 40 13 ¶	, arthritis aggravat muscle weakness, 9 13 1 1 2 1	6 6 <5	3 1 <1 	9 3 3 	28 21 14 14 10 10	19 5 3 1 	17 6 8 	6 3 5 	4 <1 3 2
Musculoskeletal System Disorders musculoskeletal pain other (<5%) <u>Nervous System and Psychiatric</u> <u>Disorders</u> depression paresthesia impaired concentration amnesia confusion hypoesthesia irritability	 arteritis, arthritis muscle atrophy, 1 40 13 ¶	, arthritis aggravat muscle weakness, 9 13 1 1 2 1 1 1 1	6 6 <5 <5 <5 	3 1 <1 4 1 	9 3 3 12 	28 21 14 14 10 10 	19 5 3 1 13	17 6 8 16	6 3 5 12	4 <1 3 2 22
Musculoskeletal System Disorders musculoskeletal pain other (<5%) Nervous System and Psychiatric Disorders depression paresthesia impaired concentration amnesia confusion hypoesthesia irritability somnolence	 arteritis, arthritis muscle atrophy, 1 40 13 ¶	, arthritis aggravat muscle weakness, 9 13 1 1 2 1 1 1 2 1 1 2	6 6 <5 <5 <5 <5	3 1 <1 4 1 3	9 3 3 	28 21 14 14 10 10 	19 5 3 1 13 33 [#]	17 6 8 16 14	6 3 5 	4 <1 3 2 22 5
Musculoskeletal System Disorders musculoskeletal pain other (<5%) Nervous System and Psychiatric Disorders depression paresthesia impaired concentration amnesia confusion hypoesthesia irritability somnolence anxiety	 arteritis, arthritis muscle atrophy, r 40 13 ¶ 8 1 1 1 1	, arthritis aggravat muscle weakness, 9 13 1 1 2 1 1 1 1	6 6 <5 <5 <5 	3 1 <1 4 1 3 <1	9 3 3 12 3 1	28 21 14 14 10 10 3	19 5 3 1 13 33 [#] 5	17 6 8 16 14 2	6 3 5 12 9 	4 <1 3 22 5 3
Musculoskeletal System Disorders musculoskeletal pain other (<5%) Nervous System and Psychiatric Disorders depression paresthesia impaired concentration amnesia confusion hypoesthesia irritability somnolence anxiety insomnia	 arteritis, arthritis muscle atrophy, 1 40 13 ¶	, arthritis aggravat muscle weakness, 9 13 1 1 2 1 1 1 2 1 1 2	6 6 <5 <5 <5 <5	3 1 <1 4 1 3 <1 <1	9 3 3 12 	28 21 14 14 10 10 3 3	19 5 3 1 1 33 [#] 5 12	17 6 8 16 14 2 11	6 3 5 12	4 <1 3 22 5 3 8
Musculoskeletal System Disorders musculoskeletal pain other (<5%) Nervous System and Psychiatric Disorders depression paresthesia impaired concentration amnesia confusion hypoesthesia irritability somnolence anxiety	 arteritis, arthritis muscle atrophy, r 40 13 ¶ 8 1 1 1 1	, arthritis aggravat muscle weakness, 9 13 1 1 2 1 1 1 2 1 1 2	6 6 <5 <5 <5 <5	3 1 <1 4 1 3 <1	9 3 3 12 3 1	28 21 14 14 10 10 3	19 5 3 1 13 33 [#] 5	17 6 8 16 14 2	6 3 5 12 9 	4 <1 3 22 5 3

* Dash (--) indicates not reported

[†] Percentages based upon a summary of all adverse events during 18 to 24 months of treatment

[‡] Vomiting was reported with nausea as a single term

§ Includes stomatitis/mucositis

[¶] Amnesia was reported with confusion as a single term

[#] Predominantly lethargy

				Dosing Regin Percentage (%) of		*				
		FOLLICULAR LYMPHOMA		CONDYLOMATA ACUMINATA	AI N RELA KAP	DS- ATED OSI'S COMA	CHRONIC HEPATITIS C [†]	CHRO	NIC H B	EPATITIS
	20 1411/ 2							Ad	ults	Pediatric
	20 MIU/m ² Induction (IV) 10 MIU/m ² Maintenance (SC)	5 MIU TIW/SC	2 MIU/m ² TIW/SC	1 MIU/lesion	30 MIU/m ² TIW/SC	35 MIU QD/SC	3 MIU TIW	5 MIU QD	10 MIU TIW	6 MIU/m ⁻ TIW
ADVERSE EXPERIENCE	N=143	N=135	N=145	N=352	N=74	N=29	N=183	N=101	N=78	N=116
<u>Resistance</u> Mechanism Disorders										
moniliasis		1		<1		17				
herpes simplex	1	2		1		3	1	5		
other (<5%)		tivitis, fungal infe oma), infection pa		us, herpes zoster, inf dia, sepsis, stye, tric		fection ba	acterial, infection	on nonsp		
<u>Respiratory</u> System Disorders	5									
dyspnea	15	14	<1		1	34	3	5		
coughing	6	13	<1			31	1	4		5
pharyngitis	2	8	<5	1	1	31	3	7	1	7
sinusitis	1	4				21	2			
nonproductive	2	7				14	0	1		
nasal congestion	1	7		1		10	<1	4		
other (≤5%)	hemoptysis, hypo	oventilation, laryr	igitis, lung fibros	pronchospasm, cyano sis, pleural effusion, pry insufficiency, sno	orthopne	a, pleural	pain, pneumor	nia, pneu		
<u>Skin and</u> <u>Appendages</u> Disorders										
dermatitis	1		8				2	1		
alopecia	29	23	8		12	31	28	26	38	17
pruritus		10	11	1	7		9	6	4	3
rash	19	13	25		9	10	5	8	1	5
dry skin	1	3	9		9	10	4	3		<1
other (<5%) Urinary System	necrolysis, erythe lipoma, maculop genital, psoriasis depigmentation,	ema, erythema no apular rash, melan , psoriasis aggrav skin discoloration	dosum, folliculit nosis, nail disord ated, purpura (59 n, skin nodule, ur	the hand, cold and cl is, furunculosis, incr ers, nonherpetic colo % in chronic hepatiti ticaria, vitiligo ia, incontinence, inc	reased hai d sores, p is C), rash	ir growth allor, per a crythem	, lacrimal gland ipheral ischemi atous, sebaceou	l disorde a, photo us cyst, s	r, lacrin sensitiv kin	nation, ity, pruritu
	nocturia, polyuri		ar lymphoma), ro	enal insufficiency, u	rinary tra	ct infectio				,
	annormal Vision									

‡ Vomiting was reported with nausea as a single term

§ Includes stomatitis/mucositis

¶ Amnesia was reported with confusion as a single term

Predominantly lethargy

Hairy Cell Leukemia

The adverse reactions most frequently reported during clinical trials in 145 patients with hairy cell leukemia were the "flu-like" symptoms of fever (68%), fatigue (61%), and chills (46%).

Malignant Melanoma

INTRON® A Interferon alfa-2b, recombinant

The INTRON A dose was modified because of adverse events in 65% (n=93) of the patients. INTRON A therapy was discontinued because of adverse events in 8% of the patients during induction and 18% of the patients during maintenance. The most frequently reported adverse reaction was fatigue, which was observed in 96% of patients. Other adverse reactions that were recorded in greater than 20% of INTRON A-treated patients included neutropenia (92%), fever (81%), myalgia (75%), anorexia (69%), vomiting/nausea (66%), increased SGOT (63%), headache (62%), chills (54%), depression (40%), diarrhea (35%), alopecia (29%), altered taste sensation (24%), dizziness/vertigo (23%), and anemia (22%).

Adverse reactions classified as severe or life threatening (ECOG Toxicity Criteria grade 3 or 4) were recorded in 66% and 14% of INTRON A-treated patients, respectively. Severe adverse reactions recorded in greater than 10% of INTRON A-treated patients included neutropenia/leukopenia (26%), fatigue (23%), fever (18%), myalgia (17%), headache (17%), chills (16%), and increased SGOT (14%). Grade 4 fatigue was recorded in 4% and grade 4 depression was recorded in 2% of INTRON A-treated patients. No other grade 4 AE was reported in more than 2 INTRON A-treated patients. Lethal hepatotoxicity occurred in 2 INTRON A-treated patients early in the clinical trial. No subsequent lethal hepatotoxicities were observed with adequate monitoring of liver function tests (see **PRECAUTIONS, Laboratory Tests**).

Follicular Lymphoma

Ninety-six percent of patients treated with CHVP plus INTRON A therapy and 91% of patients treated with CHVP alone reported an adverse event of any severity. Asthenia, fever, neutropenia, increased hepatic enzymes, alopecia, headache, anorexia, "flu-like" symptoms, myalgia, dyspnea, thrombocytopenia, paresthesia, and polyuria occurred more frequently in the CHVP plus INTRON A-treated patients than in patients treated with CHVP alone. Adverse reactions classified as severe or life threatening (World Health Organization grade 3 or 4) recorded in greater than 5% of CHVP plus INTRON A-treated patients included neutropenia (34%), asthenia (10%), and vomiting (10%). The incidence of neutropenic infection was 6% in CHVP plus INTRON A versus 2% in CHVP alone. One patient in each treatment group required hospitalization.

Twenty-eight percent of CHVP plus INTRON A-treated patients had a temporary modification/interruption of their INTRON A therapy, but only 13 patients (10%) permanently stopped INTRON A therapy because of toxicity. There were four deaths on study; two patients committed suicide in the CHVP plus INTRON A arm and two patients in the CHVP arm had unwitnessed sudden death. Three patients with hepatitis B (one of whom also had alcoholic cirrhosis) developed hepatotoxicity leading to discontinuation of INTRON A. Other reasons for discontinuation included intolerable asthenia (5/135), severe flu symptoms (2/135), and one patient each with exacerbation of ankylosing spondylitis, psychosis, and decreased ejection fraction.

Condylomata Acuminata

Eighty-eight percent (311/352) of patients treated with INTRON A for condylomata acuminata who were evaluable for safety reported an adverse reaction during treatment. The incidence of the adverse reactions reported increased when the number of treated lesions increased from one to five. All 40 patients who had five warts treated reported some type of adverse reaction during treatment.

Adverse reactions and abnormal laboratory test values reported by patients who were re-treated were qualitatively and quantitatively similar to those reported during the initial INTRON A treatment period.

AIDS-Related Kaposi's Sarcoma

In patients with AIDS-Related Kaposi's Sarcoma, some type of adverse reaction occurred in 100% of the 74 patients treated with 30 million IU/m^2 three times a week and in 97% of the 29 patients treated with 35 million IU per day.

Of these adverse reactions, those classified as severe (World Health Organization grade 3 or 4) were reported in 27% to 55% of patients. Severe adverse reactions in the 30 million IU/m² TIW study included: fatigue (20%), influenza-like symptoms (15%), anorexia (12%), dry mouth (4%), headache (4%), confusion (3%), fever (3%), myalgia (3%), and nausea and vomiting (1% each). Severe adverse reactions for patients who received the 35 million IU QD included: fever (24%), fatigue (17%), influenza-like symptoms (14%), dyspnea (14%), headache (10%), pharyngitis (7%), and ataxia, confusion, dysphagia, GI hemorrhage, abnormal hepatic function, increased SGOT, myalgia, cardiomyopathy, face edema, depression, emotional lability, suicide attempt, chest pain, and coughing (1 patient each). Overall, the incidence of severe toxicity was higher among patients who received the 35 million IU per day dose.

Chronic Hepatitis C

Adults

Two studies of extended treatment (18-24 months) with INTRON A show that approximately 95% of all patients treated experience some type of adverse event and that patients treated for extended duration continue to experience adverse events throughout treatment. Most adverse events reported are mild to moderate in severity. However, 29/152 (19%) of patients treated for 18 to 24 months experienced a serious adverse event compared to 11/163 (7%) of those treated for 6 months. Adverse events which occur or persist during extended treatment are similar in type and severity to those occurring during short-course therapy.

Of the patients achieving a complete response after 6 months of therapy, 12/79 (15%) subsequently discontinued INTRON A treatment during extended therapy because of adverse events, and 23/79 (29%) experienced severe adverse events (WHO grade 3 or 4) during extended therapy.

In patients using combination treatment with INTRON A and REBETOL, the primary toxicity observed was hemolytic anemia. Reductions in hemoglobin levels occurred within the first 1 to 2 weeks of therapy. Cardiac and pulmonary events associated with anemia occurred in approximately 10% of patients treated with INTRON A/REBETOL therapy. See REBETOL prescribing information for additional information.

Chronic Hepatitis C

Pediatrics

In pediatric patients with chronic hepatitis C treated with INTRON A 3 MIU/m^2 three times weekly and REBETOL 15 mg/kg per day, all subjects (n=118) had at least one adverse event during 24-48 weeks of treatment, of which 80% were considered to be mild or moderate in severity. Six percent discontinued therapy due to adverse reactions and dose modifications were required in 30% of subjects, most commonly for anemia and neutropenia. Adverse events occurring in more than 50% of subjects included headache, fever, fatigue and anorexia. Adverse events occurring in 20-50% of subjects included influenza-like symptoms, abdominal pain, vomiting, nausea, myalgia, pharyngitis, diarrhea, viral infection, rigors, weight

decrease, musculoskeletal pain, alopecia and dizziness. The most common laboratory test abnormalities were neutropenia (34%) and anemia (27%). Depression was reported in 13% (n=15) of children. Three of these subjects had suicidal ideation, and one attempted suicide. Weight loss and slowed growth are common in pediatric patients during combination therapy with INTRON A and REBETOL. Following treatment, rebound growth and weight gain occurred in most subjects. Long-term follow-up data in pediatric subjects, however, indicates that INTRON A in combination with REBETOL may induce a growth inhibition that results in reduced adult height in some patients (see **PRECAUTIONS, Pediatric Use**).

Chronic Hepatitis B

Adults

In patients with chronic hepatitis B, some type of adverse reaction occurred in 98% of the 101 patients treated at 5 million IU QD and 90% of the 78 patients treated at 10 million IU TIW. Most of these adverse reactions were mild to moderate in severity, were manageable, and were reversible following the end of therapy.

Adverse reactions classified as severe (causing a significant interference with normal daily activities or clinical state) were reported in 21% to 44% of patients. The severe adverse reactions reported most frequently were the "flu-like" symptoms of fever (28%), fatigue (15%), headache (5%), myalgia (4%), rigors (4%), and other severe "flu-like" symptoms, which occurred in 1% to 3% of patients. Other severe adverse reactions occurring in more than one patient were alopecia (8%), anorexia (6%), depression (3%), nausea (3%), and vomiting (2%).

To manage side effects, the dose was reduced, or INTRON A therapy was interrupted in 25% to 38% of patients. Five percent of patients discontinued treatment due to adverse experiences.

Chronic Hepatitis B

Pediatrics

In pediatric patients with chronic hepatitis B (n=72) during 16-24 weeks of treatment, the most frequently reported adverse events were those commonly associated with interferon treatment: flu-like symptoms (100%), gastrointestinal system disorders (46%), and nausea and vomiting (40%). Neutropenia (13%) and thrombocytopenia (3%) were also reported. None of the adverse events was life threatening and most were moderate to severe and resolved upon dose reduction or drug discontinuation.

		<u>Dosing Regimens</u> <u>Percentage (%) of Patients</u>								
		FOLLICULAR LYMPHOMA	HAIRY CELL LEUKEMIA	CONDYLOMATA ACUMINATA	AIDS-RI KAPO SARC	JDI D	CHRONIC HEPATITIS C	CHRO	NIC HE	PATITIS B
	20 MIU/m ² Induction (IV) 10 MIU/m ² Maintenance (SC)	5 MIU TIW/SC	2 MIU/m ² TIW/SC	1 MIU/lesion	30 MIU/m ² TIW/SC	35 MIU QD/SC	3 MIU TIW		ults <i>10 MIU</i> <i>TIW</i>	Pediatrics / 6 <i>MIU/m²</i> <i>TIW</i>
Laboratory Tests	N=143	N=135	N=145	N=352	N=69-73	N=26- 28	N=140-171	N=96- 101	N=75- 103	N=113- 115
Hemoglobin	22	8	NA		1	15	26*	32†	23†	17‡
White Blood Cell Count	Ş		NA	17	10	22	26	68¶	34¶	9¶
Platelet Count	15	13	NA		0	8	15#	12 [#]	5 [#]	1#
Serum Creatinine	3	2	0				6	3	0	3
Alkaline Phosphatase	13		4					8	4	0
Lactate Dehydrogenase	1		0							
Serum Urea Nitrogen	12	4	0					2	0	2
SGOT	63	24	4	12	11	41				
SGPT Granulocyte Count	2		13		10	15				
 Total 	92	36	NA		31	39	45 [₽]	75 ₽	61 ^Þ	70 ^Þ

NA - Not Applicable - Patients' initial hematologic laboratory test values were abnormal due to their condition.

* Decrease of $\geq 2 \text{ g/dL}$; 20% 2-<3 g/dL; 6% $\geq 3 \text{ g/dL}$

[†] Decrease of $\geq 2 \text{ g/dL}$

[‡] Decrease of $\geq 2 \text{ g/dL}$; 14% 2-<3 g/dL; 3% $\geq 3 \text{ g/dL}$

§ White Blood Cell Count was reported as neutropenia

Decrease to <3000/mm³

[#] Decrease to <70,000/mm ³

P Neutrophils plus bands

		Dosing Regimens Percentage (%) of Patients								
	MALIGNANT F MELANOMA		C'H'L L	CONDYLOMATA ACUMINATA	AIDS-RI KAPO SARC	OSI'S	CHRONIC HEPATITIS C		NIC HE	PATITIS B
	20 MIU/m ² Induction (IV) 10 MIU/m ² Maintenance (SC)	5 MIU TIW/SC	2 MIU/m ² TIW/SC	1 MIU/lesion	30 MIU/m ² TIW/SC	35 MIU QD/SC	3 MIU TIW		ults <i>10 MIU</i> <i>TIW</i>	Pediatrics / 6 <i>MIU/m² TIW</i>
Laboratory Tests	N=143	N=135	N=145	N=352	N=69-73	N=26- 28	N=140-171	N=96- 101	N=75- 103	N=113- 115
• 1000- <1500/mm ³	66						32	30	32	43
• 750-<1000/mm ³	3	21					10	24	18	18
• 500-<750/mm ³	25						1	17	9	7
• <500/mm ³	1	13					2	4	2	2

NA - Not Applicable - Patients' initial hematologic laboratory test values were abnormal due to their condition.

* Decrease of $\geq 2 \text{ g/dL}$; 20% 2-<3 g/dL; 6% $\geq 3 \text{ g/dL}$

[†] Decrease of ≥2 g/dL

[‡] Decrease of $\geq 2 \text{ g/dL}$; 14% 2-<3 g/dL; 3% $\geq 3 \text{ g/dL}$

§ White Blood Cell Count was reported as neutropenia

Decrease to <3000/mm³

Decrease to <70,000/mm³

Neutrophils plus bands

Postmarketing Experience

The following adverse reactions have been identified during postapproval use of INTRON A alone or in combination with REBETOL. Because these reactions are reported voluntarily from a population of uncertain size, it is not always possible to reliably estimate their frequency or establish a causal relationship to drug exposure.

Blood and Lymphatic System Disorders

pancytopenia (concurrent anemia, leukopenia, thrombocytopenia), aplastic anemia, pure red cell aplasia, thrombotic thrombocytopenic purpura, idiopathic thrombocytopenic purpura

Cardiac Disorders

pericarditis

Ear and Labyrinth Disorders

hearing loss

Endocrine Disorders

hypopituitarism

Eye Disorders

Vogt-Koyanagi-Harada syndrome, serous retinal detachment

Gastrointestinal Disorders

pancreatitis, tongue pigmentation

General Disorders and Administration Site Conditions

asthenic conditions (including asthenia, malaise, fatigue)

Immune System Disorders

cases of acute hypersensitivity reactions, including anaphylaxis and angioedema, systemic lupus erythematosus, sarcoidosis or exacerbation of sarcoidosis

Infections and Infestations

hepatitis B virus reactivation in HCV/HBV co-infected patients

Musculoskeletal and Connective Tissue Disorders

myositis

Nervous System Disorders

1/10/2019

peripheral neuropathy

Psychiatric Disorders

homicidal ideation, psychosis including hallucinations

Renal and Urinary Disorders

renal failure, renal insufficiency, nephrotic syndrome

Respiratory, Thoracic, and Mediastinal Disorders

pulmonary hypertension, pulmonary fibrosis

Skin and Subcutaneous Tissue Disorders

injection site necrosis, Stevens-Johnson syndrome, toxic epidermal necrolysis, erythema multiforme, urticaria

OVERDOSAGE

There is limited experience with overdosage. Postmarketing surveillance includes reports of patients receiving a single dose as great as 10 times the recommended dose. In general, the primary effects of an overdose are consistent with the effects seen with therapeutic doses of interferon alfa-2b. Hepatic enzyme abnormalities, renal failure, hemorrhage, and myocardial infarction have been reported with single administration overdoses and/or with longer durations of treatment than prescribed (see **ADVERSE REACTIONS**). Toxic effects after ingestion of interferon alfa-2b are not expected because interferons are poorly absorbed orally. Consultation with a poison center is recommended.

Treatment

There is no specific antidote for interferon alfa-2b. Hemodialysis and peritoneal dialysis are not considered effective for treatment of overdose.

DOSAGE AND ADMINISTRATION

General

IMPORTANT: INTRON[®] A is supplied as 1) Powder for Injection/Reconstitution; 2) Solution for Injection in Vials. Not all dosage forms and strengths are appropriate for some indications. It is important that you carefully read the instructions below for the indication you are treating to ensure you are using an appropriate dosage form and strength.

To enhance the tolerability of INTRON A, injections should be administered in the evening when possible.

To reduce the incidence of certain adverse reactions, acetaminophen may be administered at the time of injection.

The solution should be allowed to come to room temperature before using.

Hairy Cell Leukemia

(see DOSAGE AND ADMINISTRATION, General)

Dose

The recommended dose for the treatment of hairy cell leukemia is 2 million IU/m^2 administered intramuscularly or subcutaneously 3 times a week for up to 6 months. Patients with platelet counts of less than 50,000/mm³ should not be administered INTRON A intramuscularly, but instead by subcutaneous administration. Patients who are responding to therapy may benefit from continued treatment.

Dosage Forms for This Indication					
Dosage Form Concentration Route Fixed Doses					
Powder 10 MIU (single dose)	10 MIU/mL	IM, SC	N/A		
Solution 18 MIU multidose	6 MIU/mL	IM, SC	N/A		
Solution 25 MIU multidose	10 MIU/mL	IM, SC	N/A		

NOTE: INTRON A Powder for Injection does not contain a preservative. The vial must be discarded after reconstitution and withdrawal of a single dose.

Dose Adjustment

- If severe adverse reactions develop, the dosage should be modified (50% reduction) or therapy should be temporarily withheld until the adverse reactions abate and then resume at 50% (1 MIU/m^2 TIW).
- If severe adverse reactions persist or recur following dosage adjustment, INTRON A should be permanently discontinued.
- INTRON A should be discontinued for progressive disease or failure to respond after six months of treatment.

Malignant Melanoma

(see DOSAGE AND ADMINISTRATION, General)

INTRON A adjuvant treatment of malignant melanoma is given in two phases, induction and maintenance.

Induction Recommended Dose

The recommended daily dose of INTRON A in induction is 20 million IU/m^2 as an intravenous infusion, over 20 minutes, 5 consecutive days per week, for 4 weeks (see *Dose Adjustment* below).

Dosage Forms for Tims indication					
Dosage Form	Route				
Powder 10 MIU	10 MIU/mL	IV			
Powder 18 MIU	18 MIU/mL	IV			
Powder 50 MIU	50 MIU/mL	IV			

Dosage Forms for This Indication

NOTE: INTRON A Solution for Injection in vials is NOT recommended for intravenous administration and should not be used for the induction phase of malignant melanoma.

NOTE: INTRON A Powder for Injection does not contain a preservative. The vial must be discarded after reconstitution and withdrawal of a single dose.

Dose Adjustment

NOTE: Regular laboratory testing should be performed to monitor laboratory abnormalities for the purpose of dose modifications (see **PRECAUTIONS, Laboratory Tests**).

- INTRON A should be withheld for severe adverse reactions, including granulocyte counts greater than 250/mm³ but less than 500/mm³ or SGPT/SGOT greater than 5-10× upper limit of normal, until adverse reactions abate. INTRON A treatment should be restarted at 50% of the previous dose.
- INTRON A should be permanently discontinued for:
 - Toxicity that does not abate after withholding INTRON A
 - Severe adverse reactions which recur in patients receiving reduced doses of INTRON A
 - Granulocyte count less than 250/mm³ or SGPT/SGOT of greater than 10× upper limit of normal

Maintenance Recommended Dose

The recommended dose of INTRON A for maintenance is 10 million IU/m^2 as a subcutaneous injection three times per week for 48 weeks (see *Dose Adjustment* below).

Dosage Forms for This Indication					
Dosage Form	Concentration	Route	Fixed Doses		
Powder 10 MIU (single dose)*	10 MIU/mL	SC	N/A		
Powder 18 MIU (single dose) [†]	18 MIU/mL	SC	N/A		
Solution 18 MIU multidose	6 MIU/mL	SC	N/A		
Solution 25 MIU multidose	10 MIU/mL	SC	N/A		

* Patients receiving 50% dose reduction only

[†] Patients receiving full dose only

NOTE: INTRON A Powder for Injection does not contain a preservative. The vial must be discarded after reconstitution and withdrawal of a single dose.

Dose Adjustment

NOTE: Regular laboratory testing should be performed to monitor laboratory abnormalities for the purpose of dose modifications (see **PRECAUTIONS, Laboratory Tests**).

- INTRON A should be withheld for severe adverse reactions, including granulocyte counts greater than 250/mm³ but less than 500/mm³ or SGPT/SGOT greater than 5-10× upper limit of normal, until adverse reactions abate. INTRON A treatment should be restarted at 50% of the previous dose.
- INTRON A should be permanently discontinued for:
 - Toxicity that does not abate after withholding INTRON A
 - · Severe adverse reactions which recur in patients receiving reduced doses of INTRON A
 - Granulocyte count less than 250/mm³ or SGPT/SGOT of greater than 10× upper limit of normal

Follicular Lymphoma

(see DOSAGE AND ADMINISTRATION, General)

Dose

The recommended dose of INTRON A for the treatment of follicular lymphoma is 5 million IU subcutaneously three times per week for up to 18 months in conjunction with anthracycline-containing chemotherapy regimen and following completion of the chemotherapy regimen.

Dosage Forms for This Indication					
Dosage Form Concentration Route Fixed Doses					
Powder 10 MIU (single dose)	10 MIU/mL	SC	N/A		

Dosage Form	Concentration	Route	Fixed Doses
Solution 18 MIU multidose	6 MIU/mL	SC	N/A
Solution 25 MIU multidose	10 MIU/mL	SC	N/A

NOTE: INTRON A Powder for Injection does not contain a preservative. The vial must be discarded after reconstitution and withdrawal of a single dose.

Dose Adjustment

- Doses of myelosuppressive drugs were reduced by 25% from a full-dose CHOP regimen, and cycle length increased by 33% (e.g., from 21 to 28 days) when alpha interferon was added to the regimen.
- Delay chemotherapy cycle if neutrophil count was less than 1500/mm³ or platelet count was less than 75,000/mm³.
- INTRON A should be permanently discontinued if SGOT exceeds greater than 5× the upper limit of normal or serum creatinine greater than 2.0 mg/dL (see WARNINGS).
- Administration of INTRON A therapy should be withheld for a neutrophil count less than 1000/mm³, or a platelet count less than 50,000/mm³.
- INTRON A dose should be reduced by 50% (2.5 MIU TIW) for a neutrophil count greater than 1000/mm³, but less than 1500/mm³. The INTRON A dose may be re-escalated to the starting dose (5 million IU TIW) after resolution of hematologic toxicity (ANC greater than 1500/mm³).

Condylomata Acuminata

(see DOSAGE AND ADMINISTRATION, General)

Dose

The recommended dose is 1.0 million IU per lesion in a maximum of 5 lesions in a single course. The lesions should be injected three times weekly on alternate days for 3 weeks. An additional course may be administered at 12 to 16 weeks.

Dosage Forms for This Indication					
Dosage Form Concentration Route					
Powder 10 MIU (single dose)	10 MIU/mL	IL			
Solution 25 MIU multidose	10 MIU/mL	IL			

NOTE: INTRON A Powder for Injection does not contain a preservative. The vial must be discarded after reconstitution and withdrawal of a single dose.

NOTE: Do not use the following formulations for this indication:

- the 18 million or 50 million IU Powder for Injection
- the 18 million IU multidose INTRON A Solution for Injection

Dose Adjustment

None

Technique for Injection

The injection should be administered intralesionally using a Tuberculin or similar syringe and a 25- to 30-gauge needle. The needle should be directed at the center of the base of the wart and at an angle almost parallel to the plane of the skin (approximately that in the commonly used PPD test). This will deliver the interferon to the dermal core of the lesion, infiltrating the lesion and causing a small wheal. Care should be taken not to go beneath the lesion too deeply; subcutaneous injection should be avoided, since this area is below the base of the lesion. Do not inject too superficially since this will result in possible leakage, infiltrating only the keratinized layer and not the dermal core.

AIDS-Related Kaposi's Sarcoma

(see DOSAGE AND ADMINISTRATION, General)

Dose

The recommended dose of INTRON A for Kaposi's Sarcoma is 30 million $IU/m^2/dose$ administered subcutaneously or intramuscularly three times a week until disease progression or maximal response has been achieved after 16 weeks of treatment. Dose reduction is frequently required (see *Dose Adjustment* below).

Dosage Forms for This Indication					
Dosage Form Concentration Route					
Powder 50 MIU	50 MIU/mL	IM, SC			

NOTE: INTRON A Solution for Injection in vials should NOT be used for AIDS-Related Kaposi's Sarcoma.

NOTE: INTRON A Powder for Injection does not contain a preservative. The vial must be discarded after reconstitution and withdrawal of a single dose.

Dose Adjustment

- INTRON A dose should be reduced by 50% or withheld for severe adverse reactions.
- INTRON A may be resumed at a reduced dose if severe adverse reactions abate with interruption of dosing.
- INTRON A should be permanently discontinued if severe adverse reactions persist or if they recur in patients receiving a reduced dose.

Chronic Hepatitis C

(see DOSAGE AND ADMINISTRATION, General)

Dose

The recommended dose of INTRON A for the treatment of chronic hepatitis C is 3 million IU three times a week (TIW) administered subcutaneously or intramuscularly. In patients tolerating therapy with normalization of ALT at 16 weeks of treatment, INTRON A therapy should be extended to 18 to 24 months (72 to 96 weeks) at 3 million IU TIW to improve the sustained response rate (see **CLINICAL PHARMACOLOGY**, **Chronic Hepatitis C**). Patients who do not normalize their ALTs or have persistently high levels of HCV RNA after 16 weeks of therapy rarely achieve a sustained response with extension of treatment. Consideration should be given to discontinuing these patients from therapy.

When INTRON A is administered in combination with REBETOL[®], patients with impaired renal function and/or those over the age of 50 should be carefully monitored with respect to the development of anemia. See REBETOL prescribing information for dosing when used in combination with REBETOL for adults and pediatric patients.

Dosage Forms for This Indication				
Dosage Form	Concentration	Route	Fixed Doses	
Solution 18 MIU multidose	6 MIU/mL	IM, SC	N/A	

Dose Adjustment

If severe adverse reactions develop during INTRON A treatment, the dose should be modified (50% reduction) or therapy should be temporarily discontinued until the adverse reactions abate. If intolerance persists after dose adjustment, INTRON A therapy should be discontinued.

Chronic Hepatitis B Adults

(see DOSAGE AND ADMINISTRATION, General)

Dose

The recommended dose of INTRON A for the treatment of chronic hepatitis B is 30 to 35 million IU per week, administered subcutaneously or intramuscularly, either as 5 million IU daily (QD) or as 10 million IU three times a week (TIW) for 16 weeks.

Dosage Forms for This Indication					
Dosage FormConcentrationRouteFixed Doses					
Powder 10 MIU (single dose)	10 MIU/mL	IM, SC	N/A		
Solution 25 MIU multidose	10 MIU/mL	IM, SC	N/A		

NOTE: INTRON A Powder for Injection does not contain a preservative. The vial must be discarded after reconstitution and withdrawal of a single dose.

Adults - HCV/HBV co-infection

The safety and efficacy of Intron A alone or in combination with boceprevir or ribavirin for the treatment of chronic hepatitis C genotype 1 infection in patients co-infected with hepatitis B virus (HBV) and HCV have not been studied.

Chronic Hepatitis B Pediatrics

(see DOSAGE AND ADMINISTRATION, General)

Dose

The recommended dose of INTRON A for the treatment of chronic hepatitis B is 3 million IU/m^2 three times a week (TIW) for the first week of therapy followed by dose escalation to 6 million IU/m^2 TIW (maximum of 10 million IU TIW) administered subcutaneously for a total duration of 16 to 24 weeks.

Dosage Forms for This Indication					
Dosage Form Concentration Route Fixed Doses					
Powder 10 MIU (single dose)	10 MIU/mL	SC	N/A		
Solution 25 MIU multidose	10 MIU/mL	SC	N/A		

NOTE: INTRON A Powder for Injection does not contain a preservative. The vial must be discarded after reconstitution and withdrawal of a single dose.

Dose Adjustment

If severe adverse reactions or laboratory abnormalities develop during INTRON A therapy, the dose should be modified (50% reduction) or discontinued if appropriate, until the adverse reactions abate. If intolerance persists after dose adjustment, INTRON A therapy should be discontinued.

For patients with decreases in white blood cell, granulocyte or platelet counts, the following guidelines for dose modification should be followed:

INTRON A Dose	White Blood Cell Count	Granulocyte Count	Platelet Count
Reduce 50%	$< 1.5 \times 10^{9}/L$	$<0.75 \times 10^{9}/L$	$<50 \times 10^{9}/L$
Permanently Discontinue	$< 1.0 \times 10^{9}/L$	$<0.5 \times 10^{9}/L$	$<25 \times 10^{9}/L$

INTRON A therapy was resumed at up to 100% of the initial dose when white blood cell, granulocyte, and/or platelet counts returned to normal or baseline values.

PREPARATION AND ADMINISTRATION

Reconstitution of INTRON[®] A Powder for Injection

Reconstitute INTRON A Powder for Injection with 1 mL of Sterile Water for Injection, USP. The Sterile Water for Injection supplied contains 5 mL and is intended for single use. Discard the unused portion. The reconstituted solution is clear and colorless to light yellow. The INTRON A powder reconstituted with Sterile Water for Injection USP is a single-use vial and does not contain a preservative. **DO NOT RE-ENTER VIAL AFTER WITHDRAWING THE DOSE. DISCARD UNUSED PORTION** (see **DOSAGE AND ADMINISTRATION**). Once the dose from the single-dose vial has been withdrawn, the sterility of any remaining product can no longer be guaranteed. Pooling of unused portions of some medications has been linked to bacterial contamination and morbidity.

• Intramuscular, Subcutaneous, or Intralesional Administration

Inject 1 mL Diluent (Sterile Water for Injection USP) for INTRON A into the INTRON A vial. Swirl gently to hasten complete dissolution of the powder. The appropriate INTRON A dose should then be withdrawn and injected intramuscularly, subcutaneously, or intralesionally (see **MEDICATION GUIDE** and **Instructions for Use** for detailed instructions).

Please refer to the **MEDICATION GUIDE** and **Instructions for Use** for detailed, step-by-step instructions on how to inject the INTRON A dose. After preparation and administration of the INTRON A injection, it is essential to follow the procedure for proper disposal of syringes and needles (see **MEDICATION GUIDE** and **Instructions for Use** for detailed instructions).

Parenteral drug products should be inspected visually for particulate matter and discoloration prior to administration.

• Intravenous Infusion

The infusion solution should be prepared immediately prior to use. Based on the desired dose, the appropriate vial strength(s) of INTRON A should be reconstituted with the diluent provided. Inject 1 mL Diluent (Sterile Water for Injection USP) for INTRON A into the INTRON A vial. Swirl gently to hasten complete dissolution of the powder. The appropriate INTRON A dose should then be withdrawn and injected into a 100-mL bag of 0.9% Sodium Chloride Injection USP. The final concentration of INTRON A should not be less than 10 million IU/100 mL.

INTRON A Solution for Injection in Vials

INTRON A Solution for Injection is supplied in two multidose vials. The solutions for injection do not require reconstitution prior to administration; the solution is clear and colorless.

The appropriate dose should be withdrawn from the vial and injected intramuscularly, subcutaneously, or intralesionally.

INTRON A Solution for Injection is not recommended for intravenous administration.

Please refer to the **MEDICATION GUIDE** and **Instructions for Use** for detailed, step-by-step instructions on how to inject the INTRON A dose. After preparation and administration of INTRON A, it is essential to follow the procedure for proper disposal of syringes and needles.

HOW SUPPLIED

INTRON[®] A Powder for Injection

INTRON A Powder for Injection, 10 million IU per vial and Diluent for INTRON A (Sterile Water for Injection USP) 5 mL per vial; boxes containing 1 INTRON A vial and 1 vial of INTRON A Diluent (NDC 0085-4350-01).

INTRON A Powder for Injection, 18 million IU per vial and Diluent for INTRON A (Sterile Water for Injection USP) 5 mL per vial; boxes containing 1 vial of INTRON A and 1 vial of INTRON A Diluent (NDC 0085-4351-01).

INTRON A Powder for Injection, 50 million IU per vial and Diluent for INTRON A (Sterile Water for Injection USP) 5 mL per vial; boxes containing 1 INTRON A vial and 1 vial of INTRON A Diluent (NDC 0085-4352-01).

INTRON A Solution for Injection in Vials

INTRON A Solution for Injection, 18 million IU multidose vial (22.8 million IU per 3.8 mL per vial); boxes containing 1 vial of INTRON A Solution for Injection (NDC 0085-1168-01).

INTRON A Solution for Injection, 25 million IU multidose vial (32 million IU per 3.2 mL per vial); boxes containing 1 vial of INTRON A Solution for Injection (NDC 0085-1133-01).

Storage

- INTRON A Powder for Injection/Reconstitution
 INTRON A Powder for Injection should be stored in the refrigerator at 2° to 8°C (36°-46°F). After reconstitution, the solution should be used
 immediately, but may be stored up to 24 hours at 2° to 8°C (36°-46°F). Throw away any medicine left in the vial after you withdraw 1 dose.
- INTRON A Solution for Injection in Vials
 INTRON A Solution for Injection in vials should be stored in the refrigerator at 2° to 8°C (36°-46°F).
 INTRON A Solution for Injection should not be frozen and should be kept away from heat. Throw away any unused INTRON A Solution for Injection remaining in the vial after one month.

References

- 1. Smalley R, et al. N Engl J Med. 1992;327:1336-1341.
- 2. Aviles A, et al. Leukemia and Lymphoma. 1996;20:495-499.
- 3. Unterhalt M, et al. Blood. 1996;88(10 Suppl 1):1744A.
- 4. Schiller J, et al. J Biol Response Mod. 1989;8:252-261.
- 5. Poynard T, et al. N Engl J Med. 1995;332(22)1457-1462.
- 6. Lin R, et al. J Hepatol. 1995;23:487-496.
- 7. Perrillo R, et al. N Engl J Med. 1990;323:295-301.
- 8. Perez V, et al. J Hepatol. 1990;11:S113-S117.
- 9. Knodell R, et al. *Hepatology*. 1981;1:431-435.
- 10. Perrillo R, et al. Ann Intern Med. 1991;115:113-115.
- 11. Kauppila A, et al. Int J Cancer. 1982;29:291-294.

Manufactured by:

Merck Sharp & Dohme Corp., a subsidiary of Merck & Co., Inc., Whitehouse Station, NJ 08889, USA U.S. License Number 0002

For patent information: www.merck.com/product/patent/home.html

Copyright [©] 1986-2018 Merck Sharp & Dohme Corp., a subsidiary of Merck & Co., Inc.

All rights reserved.

Rev. 05/2018

uspi-mk2958-mf-5ml-1805r005

MEI	DICATION GUIDE
INTR	CON [®] A (In-tron-aye)
	on alfa-2b, recombinant)
	edication Guide for REBETOL [®] (ribavirin) Capsules and Oral Solution. Epatitis B virus. INTRON A by itself or with REBETOL is a treatment for some
Tell your healthcare provider right away if you have any of the	or worsen certain serious conditions that you may already have. e symptoms listed below while taking INTRON A. If symptoms get worse, or l you to stop taking INTRON A permanently. In many, but not all people,
 low blood pressure fast heart rate or abnormal heart beats 	 trouble breathing or chest pain heart attacks or heart muscle problems (cardiomyopathy)
happen in people who have some risk factors or no known risk fac	tess, loss of coordination, and numbness. Stroke or symptoms of a stroke may tors for a stroke. Is you to develop mood or behavior problems that may get worse during
 irritability (getting upset easily) depression (feeling low, feeling bad about yourself, or feeling hopeless) 	 acting aggressive, being angry or violent thoughts of hurting yourself or others, or suicide former drug addicts may fall back into drug addiction or overdose
last dose. New or worsening autoimmune disease . Some people taking INT	Fully monitor you during treatment with INTRON A and for 6 months after your FRON A develop autoimmune diseases (a condition where the body's immune d arthritis, systemic lupus erythematosus, sarcoidosis, and psoriasis. In some get worse while on INTRON A.

Infections. Some people who take INTRON A may get an infection. Symptoms may include:

INTRON® A Interferon alfa-2b, recombinant

- fever
- chills
- bloody diarrhea

- burning or pain with urination
- urinating often
- coughing up mucus (phlegm) that is colored
 - (for example yellow or pink)

During treatment with INTRON A, you should see a healthcare provider regularly for check-ups and blood tests to make sure that your treatment is working, and to check for side effects.

What is INTRON A?

INTRON A is a prescription medicine that is used:

- to treat adults with a blood cancer called hairy cell leukemia
- to treat certain adults with a type of skin cancer called malignant melanoma
- to treat adults with some types of Follicular Non-Hodgkin's Lymphoma along with certain chemotherapy medicines
- to treat certain adults with genital warts (condylomata acuminata), by injecting the medicine directly into the warts
- to treat certain adults with a type of cancer caused by AIDS, called AIDS-related Kaposi's Sarcoma
- alone to treat adults with chronic (lasting a long time) hepatitis C infection with stable liver problems
- with REBETOL to treat chronic (lasting a long time) hepatitis C infection in people 3 years and older with stable liver problems
- to treat chronic (lasting a long time) hepatitis B infection in people 1 year and older with stable liver problems
- Who should not take INTRON A?

Do not take INTRON A if you:

- had a serious allergic reaction to another alpha interferon product or are allergic to any of the ingredients in INTRON A. See the end of this Medication Guide for a complete list of ingredients. Ask your healthcare provider if you are not sure.
- have certain types of hepatitis (autoimmune hepatitis)
- have certain other liver problems

Talk to your healthcare provider before taking INTRON A if you have any of these conditions.

What should I tell my healthcare provider before taking INTRON A?

- Before you take INTRON A, tell your healthcare provider about all of your health problems, including if you:
- See "What is the most important information I should know about INTRON A?"
- have or ever had any problems with your heart, including heart attack or have high blood pressure
- have or ever had bleeding problems or blood clots
- are being treated for a mental illness or had treatment in the past for any mental illness, including depression and thoughts of hurting yourself or others
- have any kind of autoimmune disease (where the body's immune system attacks the body's own cells), such as psoriasis, systemic lupus erythematosus, rheumatoid arthritis
- have or ever had low blood cell counts
- have ever been addicted to drugs or alcohol
- have cirrhosis or other liver problems (other than hepatitis B or C)
- have or had lung problems, such as chronic obstructive pulmonary disease (COPD)
- have diabetes
- have colitis (inflammation of your intestine)
- · have a condition that suppresses your immune system, such as cancer
- have hepatitis B or C infection
- have HIV infection (the virus that causes AIDS)
- have kidney problems
- have high blood triglyceride levels (fat in your blood)
- have an organ transplant and are taking medicine that keeps your body from rejecting your transplant (suppresses your immune system)
- have any other medical conditions
- are pregnant or plan to become pregnant. It is not known if INTRON A will harm your unborn baby. You should use effective birth control during treatment with INTRON A. Talk to your healthcare provider about birth control choices for you during treatment with INTRON A. Tell your healthcare provider if you become pregnant during treatment with INTRON A.
- are breast-feeding or plan to breast-feed. It is not known if INTRON A passes into your breast milk. You and your healthcare provider should decide if you will use INTRON A or breast-feed. You should not do both.

Tell your healthcare provider about all the medicines you take, including prescription and non-prescription medicines, vitamins, and herbal supplements. INTRON A and certain other medicines may affect each other and cause side effects.

Especially tell your healthcare provider if you take:

- the anti-hepatitis B medicine telbivudine (Tyzeka)
- the anti-HIV medicine zidovudine (Retrovir)
- theophylline (Theo-24, Elixophyllin, Uniphyl, Theolair). Your healthcare provider may need to monitor the amount of theophylline in your body and make changes to your theophylline dose.

Know the medicines you take. Keep a list of them and show it to your healthcare provider and pharmacist when you get a new medicine.

How should I take INTRON A?

- See the attached Instructions for Use for detailed instructions for preparing and injecting a dose of INTRON A.
- INTRON A comes as:
 - a powder for injection in a vial that is used only 1 time (single-use vial). The powder must be mixed with water for injection (a diluent) before you inject it.
 - a solution for injection in a multi-dose vial.
- INTRON A is given as an injection under the skin (subcutaneous) or into a muscle (intramuscular), into genital lesions, or as an injection into a vein (intravenous), depending on the condition that is being treated.
- Your healthcare provider will decide your dose of INTRON A and how often you will take it.
- If your healthcare provider decides that you can inject INTRON A for your condition, inject it exactly as prescribed, under your skin (subcutaneous injection) or into your muscle (intramuscular injection). Do not change your dose or how you inject INTRON A unless your healthcare provider tells you to.
- Do not take more than your prescribed dose.
- Your healthcare provider should show you how to prepare and measure your dose of INTRON A and how to inject yourself before you use INTRON A for the first time.
- You should not inject INTRON A until your healthcare provider has shown you how to use INTRON A the right way.
- If you miss a dose of INTRON A, take the missed dose as soon as possible during the same day or the next day, then continue on your regular dosing schedule. If several days go by after you miss a dose, check with your healthcare provider to see what to do.
- Do not inject more than 1 dose or take more than your prescribed dose without talking to your healthcare provider.
- If you take too much INTRON A, call your healthcare provider right away. Your healthcare provider may examine you more closely, and do blood tests.
- Your healthcare provider should do blood tests before you start INTRON A, and regularly during your treatment to see how well the treatment is working, and to check for side effects.

What are the possible side effects of INTRON A?

INTRON A may cause serious side effects including:

- See "What is the most important information I should know about INTRON A?"
- **Blood problems.** INTRON A can affect your bone marrow and cause low white blood cell and platelet counts. In some people, these blood counts may fall to dangerously low levels. If your blood cell counts become very low, you can get infections or have bleeding problems.
- Serious eye problems. INTRON A may cause eye problems that may lead to vision loss or blindness. You should have an eye exam before you start taking INTRON A. If you have eye problems or have had them in the past, you may need eye exams while taking INTRON A. Tell your healthcare provider or eye doctor right away if you have any vision changes while taking INTRON A.
- Thyroid problems. Some people develop changes in the function of their thyroid. Symptoms of thyroid problems include:

• problems concentrating

• feeling cold or hot all the time

- changes in your weight
- skin changes
- Blood sugar problems. Some people may develop high blood sugar or diabetes. If you have high blood sugar or diabetes before starting INTRON A, talk to your healthcare provider before you take INTRON A. If you develop high blood sugar or diabetes while taking INTRON A, your healthcare provider may tell you to stop INTRON A and prescribe a different medicine for you. Symptoms of high blood sugar or diabetes may include:
 - increased thirst
 - tiredness
 - urinating more often than normal
- Lung problems including:

- increased appetite
- weight loss
- your breath smells like fruit

	 inflammation of lung tissue
 trouble breathing 	 new or worse high blood pressure of the lungs
• pneumonia	(pulmonary hypertension). This can be severe
	and may lead to death.

You may need to have a chest X-ray or other tests if you develop fever, cough, shortness of breath, or other symptoms of a lung problem during treatment with INTRON A.

• Severe liver problems, or worsening of liver problems including liver failure and death. Symptoms may include:

• nausea	• bleeding more easily than normal
 loss of appetite 	• swelling of your stomach area (abdomen)
• tiredness	 confusion
• diarrhea	• sleepiness
 yellowing of your skin or the white part of your eyes 	 you cannot be awakened (coma)

• Serious allergic reactions and skin reactions. Symptoms may include:

- itching
- swelling of your face, eyes, lips, tongue, or throat
- trouble breathing
- anxiousness

- chest pain
- feeling faint
- skin rash, hives, sores in your mouth, or your skin blisters and peels
- Swelling of your pancreas (pancreatitis) and intestines (colitis). Symptoms may include:

• severe stomach area (abdomen) pain	• nausea
	 vomiting
• severe back pain	• fever

- New or worsening autoimmune disease. Some people taking INTRON A develop autoimmune diseases (a condition where the body's immune cells attack other cells or organs in the body), including rheumatoid arthritis, systemic lupus erythematosus, sarcoidosis, and psoriasis. In some people who already have an autoimmune disease, the disease may worsen while on INTRON A.
- Nerve problems. People who take INTRON A or other alpha interferon products with telbivudine (Tyzeka) can develop nerve problems such as continuing numbness, tingling, or burning sensation in the arms or legs (peripheral neuropathy). Call your healthcare provider if you have any of these symptoms.
- Growth problems in children. Weight loss and slowed growth are common in children during combination treatment with INTRON A and REBETOL. Most children will go through a growth spurt and gain weight after treatment stops. Some children may not reach the height that they were expected to have before treatment. Talk to your healthcare provider if you are concerned about your child's growth during treatment with INTRON A and REBETOL.
- Dental and gum problems.

Tell your healthcare provider right away if you have any of the symptoms listed above. The most common side effects of INTRON A include:

- Flu-like symptoms. Symptoms may include: headache, muscle aches, tiredness, and fever. Some of these symptoms may be decreased by injecting your INTRON A dose in the evening. Talk to your healthcare provider about which over-the-counter medicines you can take to help prevent or decrease some of the symptoms.
- Tiredness. Many people become very tired during treatment with INTRON A.
- Appetite problems. Nausea, loss of appetite, and weight loss can happen with INTRON A.
- Skin reactions. Redness, swelling, and itching are common at the injection site.
- Hair thinning.

Tell your healthcare provider if you have any side effect that bothers you or that does not go away. These are not all the side effects of INTRON A. For more information, ask your healthcare provider or pharmacist. Call your doctor for medical advice about side effects. You may report side effects to the FDA at 1–800–FDA–1088.

How should I store INTRON A? INTRON A Solution for Injection:

- Store in the refrigerator between 36°F to 46°F (2°C to 8°C).
- INTRON A Solution for Injection in Multidose vials for injection may be used to give more than 1 injection of medicine.
- Do not freeze.
- Throw away any unused INTRON A Solution for Injection remaining in the vial after one month.

INTRON A Powder for Injection:

Before mixing, store in the refrigerator between 36°F to 46°F (2°C to 8°C).

- After mixing the INTRON A Powder for Injection, use the solution right away or store the solution in the refrigerator for up to 24 hours between 36°F to 46°F (2°C to 8°C).
- Throw away any medicine left in the vial after you withdraw 1 dose.
- Do not freeze.

Keep INTRON A and all medicines out of the reach of children.

General Information about the safe and effective use of INTRON A

Medicines are sometimes prescribed for purposes other than those listed in a Medication Guide. Do not use INTRON A for a condition for which it was not prescribed. Do not give INTRON A to other people, even if they have the same symptoms that you have. It may harm them. This Medication Guide summarizes the most important information about INTRON A. If you would like more information, ask your healthcare provider. You can ask your healthcare provider or pharmacist for information about INTRON A that was written for health care professionals.

What are the ingredients in INTRON A?

Active ingredient: interferon alfa-2b

Inactive ingredients:

- Powder for injection contains: glycine, sodium phosphate dibasic, sodium phosphate monobasic, human albumin. Sterile water for injection is provided as a diluent.
- Solution Multidose vials for injection contain: sodium chloride, sodium phosphate dibasic, sodium phosphate monobasic, edetate disodium, polysorbate 80, and m-cresol as a preservative.

Manufactured by: Merck Sharp & Dohme Corp., a subsidiary of **Merck & Co., Inc.,** Whitehouse Station, NJ 08889, USA U.S. License Number 0002 Copyright © 1996-2017 Merck Sharp & Dohme Corp., a subsidiary of **Merck & Co., Inc.** All rights reserved. usmg-mk2958-mf-1710r013 For more information, go to www.IntronA.com or call 1-800-622-4477.

This Medication Guide has been approved by the U.S. Food and Drug Administration

Revised: 10/2017

Instructions for Use

INTRON[®] A (In-tron-aye) (Interferon alfa-2b, recombinant) Solution for Injection

Be sure that you read, understand and follow these instructions before injecting INTRON A. Your healthcare provider should show you how to prepare, measure and inject INTRON A properly before you use it for the first time. Ask your healthcare provider if you have any questions.

Before starting, collect all of the supplies that you will need to use for preparing and injecting INTRON A. For each injection, you will need the following supplies:

- 1 vial of INTRON A solution
- 1 single-use disposable syringe and needle
- 1 cotton ball or gauze
- 2 alcohol swabs
- 1 sharps disposal container for throwing away (dispose of) your used syringes, needles, and vials. See "How should I dispose of used syringes, needles, and vials?" at the end of this Instructions for Use.

Important:

- Never re-use disposable syringes and needles.
- Make sure you have the right syringe and needle to use with INTRON A. Your healthcare provider should tell you what syringes and needles to use to inject INTRON A.

How should I prepare a dose of INTRON[®] A?

- 1 Find a well lit, clean, flat working surface.
- 2. Before removing INTRON A from the carton, look at the expiration date printed on the carton. Make sure that the expiration date has not passed. Do not use if the expiration date has passed.
- 3. Wash your hands well with soap and warm water (See Figure A). Keep your work area, your hands and injection site clean to decrease the risk of infection.



Figure A

4. Remove 1 vial of INTRON A solution from the carton (See Figure B).



- 5. Look at the vial of INTRON A. The solution should be clear and colorless, without particles. Do not use the vial of INTRON A if the medicine is cloudy, has particles or is not clear and colorless.
- 6. Remove the protective plastic cap from the top of the INTRON A vial. Clean the rubber stopper on the top of the INTRON A vial with an alcohol swab (See Figure C).



Figure C

7. Gently warm the INTRON A solution by slowly rolling the vial in the palms of your hands for about one minute (See Figure D). Do not shake the vial.



Figure D

8. Open the package of the syringe you are using (See Figure E) and if it does not have a needle attached, then attach a new needle to the syringe.



Figure E

9. Remove the protective cap from the needle of the syringe. Fill the syringe with air by pulling back on the plunger to the mark on the syringe that matches the dose prescribed by your healthcare provider (See Figure F).

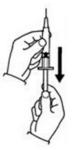


Figure F

10. Hold the vial of INTRON A Solution for Injection on your flat working surface (See Figure G). Do not touch the cleaned rubber stopper.




Figure G

11. Push the needle straight down through the middle of the rubber stopper of the vial containing the INTRON A solution (See Figure H). Slowly inject all the air from the syringe into the air space above the solution.



Figure H

- 12. Keep the needle in the vial. Turn the vial upside down (See Figure I).
 - Make sure the tip of the needle is in the INTRON A solution.
 - Slowly pull the plunger back to fill the syringe with INTRON A solution to the dose (mL or cc) prescribed by your healthcare provider.



Figure I

- 13. With the needle still in the vial, check the syringe for air bubbles (See Figure J).
 - If there are any air bubbles, gently tap the syringe with your finger until the air bubbles rise to the top of the syringe.
 - Slowly push the plunger up to remove the air bubbles.
 - If you push solution back into the vial, slowly pull back on the plunger to draw the dose (mL or cc) prescribed by your healthcare provider.



14. Do not remove the needle from the vial. Lay the vial and syringe on its side on your flat work surface until you are ready to inject the INTRON A solution.

How should I choose a site for injection?

Based on your treatment, your healthcare provider will tell you if you should inject a dose of INTRON[®] A under the skin (subcutaneous injection) or into the muscle (intramuscular injection). If it is too difficult for you to inject, ask someone who has been trained to give injections to help you.

For Subcutaneous Injection

The best sites for injection are areas on your body with a layer of fat between skin and muscle such as (See Figure K):

- the front of your middle thighs
- the outer area of your upper arms
- the abdomen, except around your belly button (navel)

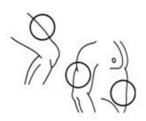


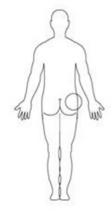
Figure K

For Intramuscular Injection

The best sites for injection into your muscle are (See Figure L):

- the front of your middle thighs
- your upper arms
- the upper outer areas of your buttocks







You should use a different site each time you inject INTRON[®] A to avoid soreness at any one site. Do not inject INTRON A into an area where the skin is irritated, red, bruised, infected or has scars, stretch marks or lumps.

How should I inject a dose of INTRON[®] A?

- 15. Clean the injection site with a new alcohol swab. Wait for the area to dry.
- 16. Pick up the vial and syringe from your flat work surface. Remove the syringe and needle from the vial.
 - Hold the syringe in the hand that you will use to inject INTRON A.
 - Do not touch the needle or allow it to touch the work surface.

17. With your other hand, pinch a fold of the skin at the cleaned injection site.

For subcutaneous injection (under the skin):

• Hold the syringe (like a pencil) at a 45-degree angle to the skin. With a quick "dart-like" motion, push the needle into the skin (See Figure M).



Figure M

For intramuscular injection (into the muscle):

• Hold the syringe (like a pencil) at a 90-degree angle to the skin. With a quick "dart-like" motion, push the needle into the muscle (See Figure N).



Figure N

- 18. After the needle is inserted, remove the hand used to pinch the skin. Use it to hold the syringe barrel.
 - Pull the plunger back slightly.
 - If no blood is present in the syringe, inject the medicine by gently pressing the plunger all the way down the syringe barrel, until the syringe is empty.
 - If blood comes into the syringe, the needle has entered a blood vessel. Do not inject INTRON® A.
 - Withdraw the needle and dispose of the syringe and needle in the sharps disposal container. See "How should I dispose of used syringes, needles and vials?" at the end of this Instructions for Use
 - If there is bleeding, cover the injection site with a bandage.
 - Then, repeat steps 1 through 18 with a new dose of INTRON A and inject the medicine at a new injection site.
- 19. When the syringe is empty, pull the needle out of the skin.
 - Place a cotton ball or gauze over the injection site and press for several seconds. Do not massage the injection site.
 - If there is bleeding, cover the injection site with a bandage.
- 20. Dispose of used syringes, needles and vials in the sharps disposal container. See "How should I dispose of used syringes, needles, and vials?" below.

How should I dispose of used syringes, needles, and vials?

- Put your used needles, syringes and vials in a FDA-cleared sharps disposal container right away after use. Do not throw away (dispose of) loose needles, syringes and vials in your household trash.
- If you do not have a FDA-cleared sharps disposal container, you may use a household container that is:
 - made of a heavy-duty plastic,
 - closed with a tight-fitting, puncture-resistant lid, without sharps being able to come out,
 - upright and stable during use,
 - leak-resistant, and
 - properly labeled to warn of hazardous waste inside the container.
- When your sharps disposal container is almost full, you will need to follow your community guidelines for the right way to dispose of your sharps disposal container. There may be state or local laws about how you should throw away used syringes and needles. For more information about safe sharps disposal, and for specific information about sharps disposal in the state that you live in, go to the FDA's website at: http://www.fda.gov/safesharpsdisposal.
- Do not dispose of your used sharps disposal container in your household trash unless your community guidelines permit this. Do not recycle your used sharps disposal container.
- Always keep the sharps disposal container out of the reach of children.

How should I store INTRON[®] A?

- Store in the refrigerator at 36°F to 46°F (2°C to 8°C).
- Do not freeze Intron A.
- Allow the INTRON A Solution for Injection to come to room temperature before using. INTRON A Solution in Multidose vials for Injection may be used to give more than 1 injection of medicine.

- Throw away any unused INTRON A Solution for Injection remaining in the vial after 1 month
- Keep away from heat.
- Keep INTRON A and all medicines out of the reach of children.

Manufactured by:

Merck Sharp & Dohme Corp., a subsidiary of **Merck & Co., Inc.,** Whitehouse Station, NJ 08889, USA U.S. License Number 0002

For patent information: www.merck.com/product/patent/home.html

Copyright @ 1996, 2011, Merck Sharp & Dohme Corp., a subsidiary of Merck & Co., Inc. All rights reserved.

Rev. 02/2016

usifu-mk2958-soi-1602r007

Instructions for Use

INTRON[®] A (In-tron-aye) (Interferon alfa-2b, recombinant) Powder for Solution

Be sure that you read, understand, and follow these instructions before injecting INTRON A. Your healthcare provider should show you how to prepare, measure, and inject INTRON A properly before you use it for the first time. Ask your healthcare provider if you have any questions.

Before starting, collect all of the supplies that you will need to use for preparing and injecting INTRON A. For each injection you will need the following supplies:

- 1 vial of INTRON A powder for solution
- 1 vial of sterile water for injection (diluent). The vial contains an excess amount of sterile water (5 mL). You will only need to withdraw 1 mL to prepare your single dose.
- 1 single-use disposable syringe and needle
- 1 cotton ball or gauze
- 2 alcohol swabs
- 1 sharps disposal container for throwing away (dispose of) your used syringes, needles, and vials. See "How should I dispose of used syringes, needles, and vials?" at the end of this Instructions for Use.

Important:

- Never re-use disposable syringes and needles.
- The vial of mixed INTRON A should be used right away. Do not mix more than 1 vial of INTRON A at a time. If you do not use the vial of prepared solution right away, store it in a refrigerator and use within 24 hours. See the end of this Instructions for Use for information about "How should I store INTRON A?"
- After mixing, throw away (discard) the vial of INTRON A after you withdraw one dose of medicine.
- Make sure you have the right syringe and needle to use with INTRON A. Your healthcare provider should tell you what syringes and needles to use to inject INTRON A.

How should I prepare a dose of INTRON A?

Before you inject INTRON A, the powder must be mixed with 1 mL (cc) of the sterile water for injection (diluent) from the INTRON A vial package.

- 1. Find a clean, well-lit, flat work surface.
- 2. Get one of your INTRON A vial packages. Check the date printed on the carton. Make sure that the expiration date has not passed.
- 3. Wash your hands well with soap and water. Keep your work area, your hands, and injection site clean to decrease the risk of infection (See Figure A).



Figure A

4. Gently warm the vial of diluent by slowly rolling the vial in the palms of your hands for one minute (See Figure B).



Figure B

5. Remove the protective plastic cap from the tops of both vials (INTRON A powder and the diluent). Clean the rubber stopper on the top of both vials with an alcohol swab (See Figure C).



Figure C

6. Open the package for the syringe (See Figure D) you are using and if it does not have a needle attached, then attach a new needle to the syringe.

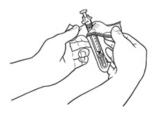


Figure D

7. Remove the needle cover from the syringe. Fill the syringe with air by pulling the plunger back to 1 mL (See Figure E).



Figure E

8. Hold the diluent vial on your flat work surface. Do not touch the cleaned rubber stopper (See Figure F).




Figure F

9. Push the needle straight down through the middle of the rubber stopper of the diluent vial and slowly inject all the air from the syringe into the air space above the diluent (See Figure G).



Figure G

- 10. Keep the needle in the vial. Turn the vial upside down and make sure the tip of the needle is in the diluent.
 - Important: The sterile water for injection vial contains an excess amount of sterile water (5 mL). You will only need to withdraw 1 mL to prepare your single dose.
 - Slowly pull the plunger back to fill the syringe with diluent to the 1 mL mark on the side of the syringe (See Figure H).



Figure H

- 11. With the needle still inserted in the vial, check the syringe for air bubbles (See Figure I).
 - If there are any air bubbles, gently tap the syringe with your finger until the air bubbles rise to the top of the syringe.
 - Slowly push the plunger up to remove the air bubbles.

If you push diluent back into the vial, slowly pull back on the plunger to again draw 1 mL of diluent back into the syringe.



Figure I

- 12. Remove the needle from the vial. Do not let the syringe touch anything.
- 13. Throw away the diluent that is left over in the vial. **Do not save any leftover diluent or use it again.** See " How should I dispose of used syringes, needles, and vials" at the end of this Instructions for Use.
- 14. Insert the needle through the center of the rubber stopper of the INTRON A powder vial. Do not touch the cleaned rubber stopper.Place the needle tip, at an angle, against the side of the INTRON A powder vial (See Figure J).



Figure J

- Slowly push the plunger down to inject the diluent into the vial. The stream of liquid should run down the sides of the glass vial.
- To prevent bubbles from forming, do not aim the stream of diluent directly on the medicine in the bottom of the vial.
- Do not remove the needle from the vial.

15. Gently swirl the INTRON A vial in a circular motion until the powder is completely dissolved (See Figure K).

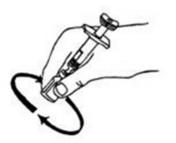


Figure K

- Do not shake the vial. If any powder remains undissolved in the vial, gently turn the vial upside down until all of the powder is dissolved.
- The solution may look cloudy or bubbly for a few minutes. If air bubbles do form, wait until the solution settles and all bubbles rise to the top. Then withdraw your dose from the vial.
- 16. After the INTRON A completely dissolves, the solution should be clear and colorless to light yellow, without particles. Do not use the mixed solution if you see particles in it, or it is not clear and colorless to light yellow.
- 17. With the needle in the vial, turn the vial upside down (See Figure L).

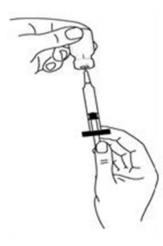


Figure L

- Hold the vial with one hand. Be sure the tip of the needle is in the INTRON A solution. Slowly pull the plunger back to fill the syringe with the exact amount of INTRON A into the syringe that your healthcare provider told you to use.
- 18. With the needle still inserted in the vial, check the syringe for air bubbles. If you see any air bubbles, gently tap the syringe with your finger until the air bubbles rise to the top of the syringe (See Figure M).

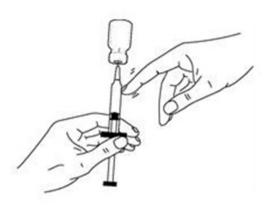


Figure M

- 19. Slowly push the plunger up to remove the air bubbles. If you push solution back into the vial, slowly pull back on the plunger again to draw the correct amount of INTRON A solution back into the syringe.
- 20. Do not remove the needle from the vial. Lay the vial and syringe on its side on your flat work surface until you are ready to inject the INTRON A solution.

How should I choose a site for injection?

Based on your treatment, your healthcare provider will tell you if you should inject a dose of INTRON[®] A under the skin (subcutaneous injection) or into the muscle (intramuscular injection). If it is too difficult for you to inject, ask someone who has been trained to give injections to help you.

For Subcutaneous Injection

The best sites for injection are areas on your body with a layer of fat between skin and muscle, such as (See Figure N):

- the front of your middle thighs
- the outer area of your upper arms
- the abdomen, except around your belly-button (navel)

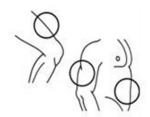


Figure N

For Intramuscular Injection

The best sites for injection into your muscle are (See Figure O):

- the front of your middle thighs
- your upper arms
- the upper outer areas of your buttocks



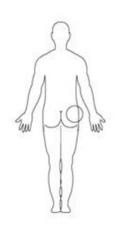


Figure O

You should use a different site each time you inject INTRON[®] A to avoid soreness at any one site. Do not inject INTRON A into an area where the skin is irritated, red, bruised, infected or has scars, stretch marks, or lumps.

How should I inject a dose of INTRON[®] A?

- 21. Clean the injection site with a new alcohol swab. Wait for the skin to dry.
- 22. Pick up the vial and syringe from your flat work surface. Remove the syringe and needle from the vial.
 - Hold the syringe in the hand that you will use to inject INTRON A.
 - Do not touch the needle or allow it to touch the work surface.
- 23. With one hand, pinch a fold of the skin at the cleaned injection site.

24. For subcutaneous injection (under the skin):

• With the other hand, hold the syringe (like a pencil) at a **45-degree angle** to the skin. With a quick "dart-like" motion, push the needle into the skin (See Figure P).



Figure P

25. For intramuscular injection (into the muscle):

- Hold the syringe (like a pencil) at a 90-degree angle to the skin.
- With a quick "dart-like" motion, push the needle into the muscle (See Figure Q).



Figure Q

26. After the needle is inserted, remove the hand used to pinch the skin and use it to hold the syringe barrel.Pull the plunger back slightly.

- If no blood is present in the syringe, inject the medicine by gently pushing the plunger all the way down the syringe barrel, until the syringe is empty.
- If blood comes into the syringe, the needle has entered a blood vessel. Do not inject INTRON[®] A.
 - Withdraw the needle and dispose of the syringe and needle in the sharps disposal container. See section "How should I dispose of used syringes, needles, and vials?" at the end of this Instructions for Use.
 - If there is bleeding, cover the injection site with a bandage.
 - Then, repeat steps 1 through 25 with a new dose of INTRON A and inject the medicine at a new injection site.

27. When the syringe is empty, pull the needle out of the skin.

- Place a cotton ball or gauze over the injection site and press for several seconds. Do not massage the injection site.
- If there is bleeding, cover the injection site with a bandage.
- 28. Dispose of used syringes, needles, and vials in the sharps disposal container. (See "How should I dispose of used syringes, needles, and vials?" below.)

How should I dispose of used syringes, needles, and vials?

- Put your used needles, syringes and vials in a FDA-cleared sharps disposal container right away after use. Do not throw away (dispose of) loose needles, syringes and vials in your household trash.
- If you do not have a FDA-cleared sharps disposal container, you may use a household container that is:
 - made of a heavy-duty plastic,
 - closed with a tight-fitting, puncture-resistant lid, without sharps being able to come out,
 - upright and stable during use,
 - leak-resistant, and
 - properly labeled to warn of hazardous waste inside the container.
- When your sharps disposal container is almost full, you will need to follow your community guidelines for the right way to dispose of your sharps disposal container. There may be state or local laws about how you should throw away used syringes and needles. For more information about safe sharps disposal, and for specific information about sharps disposal in the state that you live in, go to the FDA's website at: http://www.fda.gov/safesharpsdisposal.
- Do not dispose of your used sharps disposal container in your household trash unless your community guidelines permit this. Do not recycle your used sharps disposal container.

Always keep the sharps disposal container out of the reach of children.

How should I store INTRON[®] A?

- Before mixing, store in the refrigerator between 36°F to 46°F (2°C to 8°C).
- After mixing the INTRON A Powder for Injection, use the solution right away or store the solution in the refrigerator for up to 24 hours between 36°F to 46°F (2°C to 8°C). Allow the solution to come to room temperature before using.
- Do not freeze Intron A.
- Keep away from heat.
- Throw away any medicine left in the vial after you withdraw 1 dose.

Keep INTRON A and all medicines out of the reach of children.

This Instructions for Use has been approved by the U.S. Food and Drug Administration.

Manufactured by:

Merck Sharp & Dohme Corp., a subsidiary of **Merck & Co., Inc.,** Whitehouse Station, NJ 08889, USA U.S. License Number 0002

For patent information: www.merck.com/product/patent/home.html

Copyright © 1996, 2011, Merck Sharp & Dohme Corp., a subsidiary of Merck & Co., Inc. All rights reserved.

Revised: 02/2016 usifu-mk2958-pwi-5ml-1602r001

PRINCIPAL DISPLAY PANEL - Kit Carton - 10 Million IU

NDC 0085-4350-01 Refrigerate

Interferon alfa-2b, recombinant Intron[®] A

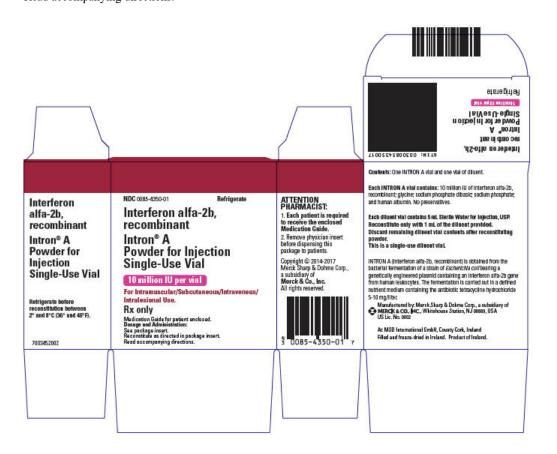
Powder for Injection Single-Use Vial

10 million IU per vial

For Intramuscular/Subcutaneous/Intravenous/ Intralesional Use.

Rx only

Medication Guide for patient enclosed. **Dosage and Administration:** See package insert. Reconstitute as directed in package insert. Read accompanying directions.



PRINCIPAL DISPLAY PANEL - Kit Carton - 18 Million IU

NDC 0085-4351-01 Refrigerate

(Interferon alfa-2b, recombinant) Intron[®] A Powder for Injection Single-Use Vial

18 million IU per vial

For Intramuscular/Subcutaneous/ Intravenous Use NOT FOR INTRALESIONAL USE.

INTRON[®] A Interferon Alfa-2b, Recombinant for Injection

Rx only

	(Interferon alfa-2b,	recombinant)	
	Intron® A Powder for In Single-Use Vial		
	Interferon Alfactor, Recombinant	Refrigerate before and after reconstitution between 2° and 8°C (36° and 46°F).	
(Interferon Intron * J Powder f Single-Use ATTENTIU 1. Each patient enclosed i 2. Remove th padage to	NDC 00854351-01 (Interferon alfa-2 Intron® A	Refrigerate 2b, recombinant)	
(Interferon alfa-2b, recombinant) Intron ^e A Single-Use Vial 18 million IU per Vial 18 million IU per Vial ATTENTION PHARM ACIST: • Each pattent is required to receive the • enclosed Medication Guide 2. Remove by kidan must before disponding this padage to pattern.	Powder for In Single-Use Vial	jection	
g this	For Intramuscular/Subcutaneous/ Intravenous Use NOT FOR INTRALESIONAL USE.	Interferon Alfa-20, Recombinant interferon	
Refrigerate	Rx only Medication Guide for patient enc Dosage and Administration: See Read accompanying directions.	package Insert.	
	(Interferon alfa-2b, Intron® A Powder for Injec ^{Single-Use Vial}	recombinant) tion	
	INTRON'A Interferon Allando, Recombinant		
	* LO-LSS*-S800 §	7 003451901 A 100142 V 4 4 4 4 4 4 4 4 4 4 4 4 4 4 4 4 4 4	671.N: 00300854.351.014
	יומסע (אן פוופי) האמצעי ער מער אין	ISTIC NO CONTROL SUBJECT SENSITI	Iteration als also, accombinant) Iteration and also accombinant) angle las Val Angle las Val Angle area
	u lư chinterteron sita-2 b, recombinant; un phosphate; and human sib umin. No	anobine leiva Mo Rimi ano carte ano pullim 81 and ano leiva MORT mi dua dot ano carte ano carte ano carte ano seritora ano carte ano lei ano seritora ano carte ano li bart 2 Juni 2 and ano carte ano li bart 2 Juni a travita ano matro carte ano carte ano ano carte ano carte ano carte an	(Interfacent affe.2), according to the provider for implection Single. Use Vision 10 per Refiguence Refiguence

PRINCIPAL DISPLAY PANEL - Kit Carton - 50 Million IU

NDC 0085-4352-01 Refrigerate (Interferon alfa-2b, recombinant) Intron[®] A Powder for Injection Single-Use Vial

50 million IU per vial

For Intramuscular/Subcutaneous/ Intravenous Use NOT FOR INTRALESIONAL USE.

INTRON[®] A Interferon Alfa-**2b**, Recombinant for Injection

Rx only

	(Interferon alfa-2b, Intron® A Powder for In Single-Use Vial INTRONY A Interferon Alta Secombinant		
(Interferon alfa-2b, recombinant) Intron® A Powder for Injection Single-Use Vial 50 million IU per Vial ATTENTION PHARMACIST: 1. Each patient is required to receive the enclosed Medication cide. 2. Remove thytican insert before dispending the	NDC 0005-4352-01 (Interferon alfa-2 Intron® A Powder for In Single-Use Vial 50 million IU per vial For IntranucularSuboutaneous/ Introductus		
Refrigerate	Rx only Medication Guide for patient end Dosage and Administration: See Read accompanying directions.	losed. package insert.	
	(Interferon alfa-2b, Intron [®] A Powder for Inject Single-Use Vial		
		режениется опсино сложина с из 24 сене сене с и с и с и с и с и с и с и с и с и с	GTT N: 00300854 532011 Rentation A Serge Lea Vial So million IU per Vial Refiguerea
	vial of dittent. NU of interferon alfa-2b, ec.ombinant; mpiropy farts, and n US n. Mater for injection US n. Hett po vided	Content of the second s	(Interference affe 2b, according to the condition of the condition for the condition

PRINCIPAL DISPLAY PANEL - 18 Million IU Vial Carton

NDC 0085-1168-01 Refrigerate (Interferon alfa-2b, recombinant) Intron[®] A Solution for Injection

18 million IU multidose vial 3 million IU/0.5 mL

For Intramuscular/Subcutaneous Use. NOT FOR INTRALESIONAL USE.

INTRON[®] A Interferon Alfa-2b, Recombinant for Injection

Rx only

	(Interferon alfa-2 Intron® A Solution for In INTRONYA Interferon Alfactor, Recombinant		
(Interferon alfa-2b, recombinant) Intron® A Solution for Injection 18 million JJ multdose via 3 million JJ multdose via 3 million JJ/0.5 ml. ATTENTION PHARMACIST: 1. Each patient is required to receive the enclosed Mediation dispersing this 2. Remove physician ireart before dispersing this	NDC 0005-1188-01 (Interferon alfa-2 Intron® A Solution for In 18 million IU multidose vial 3 million IU/0.5 mL For hormscular/Subcutaneous Use. Not for INTRALESIONAL USE. Rx only Medication Guide for patient encide Dosage and Administration: see packa Read accompanying directions.	jection	
	(Interferon alfa-2 Intron® A Solution for Ir INTREAN'A Interferon Atlant, Recombinant		
	b formaticidia to the construction of the cons	 Mordia A NO RNI (Joki) an Orange and the Program and the program	fT N: 00300851468011 Intron*A arti-2h, recontinant) Intron*A Solution for injection 18 milion U multi closes vial 3 milion U/O/S mil. Betigerate
	المراجعة من المراجعة عن المراجعة المراجع	notida: A NO RNI tokki an Ostanano na S.: zatano kivao bisina A NO RNI tad Iloadagodi muba: pi biha mula tan Bi Janga XI Jaanga Babanani A kuda Inamisi me dakana babanani U kuda	Ontarferon e Intron * A solution ff 3 min 8 shigarta

PRINCIPAL DISPLAY PANEL - 25 Million IU Vial Carton

NDC 0085-1133-01 Refrigerate

(Interferon alfa-2b, recombinant) Intron[®] A Solution for Injection

25 million IU multidose vial 5 million IU/0.5 mL

For Intramuscular/Subcutaneous/ Intralesional Use

INTRON[®] A Interferon Alfa-**2b**, Recombinant for Injection

Rx only

	(Interferon alfa-2 Intron® A Solution for In INTRON® A		
(Interferon alfa-2b, recombinant) Intron® A Solution for Injection 25 million I/J multidose via 5 million I/JOS m ATTENTION PHARMACUS: 1. Each pastiant is required to receive the 1. Each pastiant is required to receive the 2. Bancoep hysician new claims before dispersing this package to patients.	NDC 0005-1133-01 (Interferon alfa-2 Intron® A Solution for In 25 million IU multidose vial 5 million IU/0.5 mL For Intranscular/Subcutaneous/ Intralusional Use		
ant) Refrigerate the the rsing this	Rx only Medication Guide for patient enci- bosage and Administration: See packa Read accompanying directions. (Interferon alfa-2 Intron® A Solution for In	e nsen b, recombinant)	
		۲۰۰۵ (۱۹۹۵) ۲۰۰۹ (۱۹۹۹) ۲۰۰۹ (۲۹۹۹) ۲۰۰۹ (۲۹۹۹) ۲۰۰۹ (۲۹۹۹) ۲۰۰۹ (۲۹۹۹) ۲۰۰۹ (۲۹۹۹) ۲۰۰۹ (۲۹۹۹) ۲۰۰۹ (۲۹۹۹) ۲۰۰۹ (۲۹۹۹) ۲۰۰۹)	611K, 00300851133019
	igno and the second se	Adalisa A NOTI Yiho Kwadi a International Adalisa A NOTI Yiho Kwadi a International Abas Kiqahaga Publika Shadi yang Kadi Abas Kiqahaga Publika Shadi yang Kadi Kida Manaka Shadi yang Kadi Publika Shadi yang Kadi Kadi Yang Kadi yang Kadi Adali yang Kadi yang Kadi Adali yang Kadi yang Kadi Kadi Yang Kadi Yang Kadi Yang Kadi Yang Kadi Yang Kadi Yang Kadi Yang Kadi Kadi Yang Kadi Ya	(Interferon alfa-2b, recombinant) Introne ⁴ A Solution for Injection 5 milicon IU/0.5 mL Refigerate

	Information			
Product T	ype HU	MAN PRESCRIPTION DRUG	Item Code (Source)	NDC:0085-4350
Packagin	σ			
#	s Item Code	Package Description	Marketing Start Date	Marketing End Date
	85-4350-01	1 in 1 CARTON	08/11/2014	
Quantity	of Darts			
Quantity Part #		Package Ouantity	Total Product	Ouantity
Quantity Part # Part 1 1 \		Package Quantity	Total Product 1.25 mL	Quantity

interferon alfa-2b injection, powder, for solutio	n			
Product Information				
Route of Administration	INTRAMUSCULAR, SUBCUTANEOUS, IN	TRALESIONAL, INTI	RAVENOUS	
Active Ingredient/Active Moiety	Ingradiant Nama		Dania of Stuanath	Stuonath
interferon alfa-2b (UNII: 43K1W2T1M6) (inte	Ingredient Name rferon alfa-2b - UNII:43K1W2T1M6)		Basis of Strength interferon alfa-2b	Strength 38 ug in 1 mL
(
Inactive Ingredients				a
Chaine (INII) TE76(0VO1C)	Ingredient Name		20 m	Strength
Glycine (UNII: TE7660XO1C) SODIUM PHOSPHATE, DIBASIC, UNSPEC	TFIED FORM (UNII: GR686I BA74)			ng in 1 mL ng in 1 mL
Sodium Phosphate, Monobasic, Unspecified for				mg in 1 mL
Albumin Human (UNII: ZIF514RVZR)	(g in 1 mL
				-
Packaging				
# Item Code	Package Description	Marketing S	art Date Ma	rketing End Date
1 1.25 mL in 1 VIAL; Type 0:	Not a Combination Product			
Marketing Category Appl BLA BLA103132	ication Number or Monograph Citation	Marketing S 06/04/1986	art Date Ma	rketing End Date
Part 2 of 2				
STERILE WATER				
STERILE WATER				
STERILE WATER				
STERILE WATER water injection, solution Product Information	NDC:0085-4346			
STERILE WATER water injection, solution Product Information Item Code (Source)		ITRALESIONAL. INTI	AVENOUS	
STERILE WATER water injection, solution Product Information	NDC:0085-4346 INTRAMUSCULAR, SUBCUTANEOUS, IN	ITRALESIONAL, INTI	AVENOUS	
STERILE WATER water injection, solution Product Information Item Code (Source) Route of Administration		ITRALESIONAL, INTI	AVENOUS	
STERILE WATER water injection, solution Product Information Item Code (Source) Route of Administration		ITRALESIONAL, INTI		trength
STERILE WATER water injection, solution Product Information Item Code (Source) Route of Administration	INTRAMUSCULAR, SUBCUTANEOUS, IN	ITRALESIONAL, INTI		trength
STERILE WATER water injection, solution Product Information Item Code (Source) Route of Administration Inactive Ingredients	INTRAMUSCULAR, SUBCUTANEOUS, IN	ITRALESIONAL, INTI		trength
STERILE WATER water injection, solution Product Information Item Code (Source) Route of Administration Inactive Ingredients	INTRAMUSCULAR, SUBCUTANEOUS, IN	ITRALESIONAL, INTI		trength
STERILE WATER water injection, solution Product Information Item Code (Source) Route of Administration Inactive Ingredients Water (UNII: 059QF0KO0R) Packaging # Item Code	INTRAMUSCULAR, SUBCUTANEOUS, IN Ingredient Name Package Description	ITRALESIONAL, INTI	S	trength arketing End Date
STERILE WATER water injection, solution Product Information Item Code (Source) Route of Administration Inactive Ingredients Water (UNII: 059QF0KO0R) Packaging # Item Code	INTRAMUSCULAR, SUBCUTANEOUS, IN Ingredient Name		S	-
STERILE WATER water injection, solution Product Information Item Code (Source) Route of Administration Inactive Ingredients Water (UNII: 059QF0KO0R) Packaging # Item Code	INTRAMUSCULAR, SUBCUTANEOUS, IN Ingredient Name Package Description		S	-
STERILE WATER water injection, solution Product Information Item Code (Source) Route of Administration Inactive Ingredients Water (UNII: 059QF0KO0R) Packaging # Item Code	INTRAMUSCULAR, SUBCUTANEOUS, IN Ingredient Name Package Description		S	-

1/10/2019

INTRON® A Interferon alfa-2b, recombinant

		Application Number or Monog	raph Citation	Marketing Start Date	IVIA	rketing End Date
BLA	BLA103	3132		08/11/2014		
Marketing Informat	ion					
Marketing Category		Application Number or Monog	raph Citation	Marketing Start Date	Ma	rketing End Date
BLA	BLA103		upii cituiton	08/11/2014		intering the bare
	BEITIOS			00,11/2011		
NTRON A						
terferon alfa-2b kit						
Product Information						
			-	~ ~ ~ `		
Product Type	HUMAN P	RESCRIPTION DRUG	Item	Code (Source)	NDC:008	35-4351
ackaging						
Item Code		Package Description	Market	ting Start Date	Marketi	ing End Date
NDC:0085-4351-01		1 in 1 CARTON	08/11/2014			
Quantity of Parts						
art #	Package	e Quantity		Total Product Quar	ntity	
art 1 1 VIAL			1.25 mL			
4.9.1.377.4.7						
			5 mL			
Part 1 of 2 NTRON A	powder, for	solution	5 mL			
Part 1 of 2 NTRON A nterferon alfa-2b injection,	powder, for	solution	5 mL			
Part 1 of 2 NTRON A nterferon alfa-2b injection, Product Information	powder, for	solution INTRAMUSCULAR, SU		AVENOUS		
Part 1 of 2 NTRON A nterferon alfa-2b injection, Product Information	powder, for			AVENOUS		
Part 1 of 2 NTRON A nterferon alfa-2b injection, Product Information	powder, for			AVENOUS		
Part 1 of 2 NTRON A nterferon alfa-2b injection, Product Information Route of Administration				AVENOUS		
Part 1 of 2 NTRON A atterferon alfa-2b injection, Product Information Coute of Administration					of Strength	Strength
Part 1 of 2 NTRON A Atterferon alfa-2b injection, Product Information Route of Administration	• Moiety	INTRAMUSCULAR, SU	JBCUTANEOUS, INTR		of Strength alfa-2b	Strength 69 ug in 1 mL
Part 1 of 2 NTRON A nterferon alfa-2b injection, Product Information Route of Administration	• Moiety	INTRAMUSCULAR, SU	JBCUTANEOUS, INTR	Basis o		_
Part 1 of 2 NTRON A nterferon alfa-2b injection, Product Information Route of Administration Active Ingredient/Active nterferon alfa-2b (UNII: 4	• Moiety	INTRAMUSCULAR, SU	JBCUTANEOUS, INTR	Basis o		_
Part 1 of 2 NTRON A nterferon alfa-2b injection, Product Information Route of Administration Active Ingredient/Active Interferon alfa-2b (UNII: 4	• Moiety	INTRAMUSCULAR, SU	JBCUTANEOUS, INTR W2T1M6)	Basis o		_
Part 1 of 2 NTRON A Interferon alfa-2b injection, Product Information Route of Administration Active Ingredient/Active Interferon alfa-2b (UNII: 4 Inactive Ingredients	• Moiety 3K1W2T1M	INTRAMUSCULAR, SU Ingredient Name 6) (interferon alfa-2b - UNII:43K1N	JBCUTANEOUS, INTR W2T1M6)	Basis o	alfa-2b	69 ug in 1 mL Strength
Part 1 of 2 NTRON A Atterferon alfa-2b injection, Product Information Coute of Administration Administration Atterferon alfa-2b (UNII: 4 Atterferon alfa-2b (UNII: 4 Atterferon alfa-2b (UNII: 4	• Moiety 3K1W2T1M IC)	INTRAMUSCULAR, SU Ingredient Name 6) (interferon alfa-2b - UNII:43K1N	JBCUTANEOUS, INTR W2T1M6)	Basis o	alfa-2b 20 m	69 ug in 1 mL Strength g in 1 mL
Part 1 of 2 NTRON A Interferon alfa-2b injection, Product Information Route of Administration Active Ingredient/Active Interferon alfa-2b (UNII: 4 Inactive Ingredients Hycine (UNII: TE7660XO ODIUM PHOSPHATE, I	: Moiety 3K1W2T1M 1C) DIBASIC, UI	INTRAMUSCULAR, SU Ingredient Name 6) (interferon alfa-2b - UNII:43K1V Ingredient Nan NSPECIFIED FORM (UNII: GR6	JBCUTANEOUS, INTR W2T1M6)	Basis o	alfa-2b 20 m 2.3 m	69 ug in 1 mL Strength g in 1 mL ng in 1 mL
Part 1 of 2 NTRON A Interferon alfa-2b injection, Product Information Route of Administration Active Ingredient/Active Interferon alfa-2b (UNII: 4 Inactive Ingredients Stycine (UNII: TE7660XO ODIUM PHOSPHATE, I odium Phosphate, Monol	Moiety 3K1W2T1M IC) DIBASIC, UI pasic, Unspec	INTRAMUSCULAR, SU Ingredient Name 6) (interferon alfa-2b - UNII:43K1N Ingredient Nan NSPECIFIED FORM (UNII: GR6 cified form (UNII: 3980JIH2SW)	JBCUTANEOUS, INTR W2T1M6)	Basis o	alfa-2b 20 m 2.3 r 0.55	69 ug in 1 mL Strength g in 1 mL ng in 1 mL mg in 1 mL
Part 1 of 2 NTRON A nterferon alfa-2b injection, Product Information Route of Administration Active Ingredient/Active Interferon alfa-2b (UNII: 4 nactive Ingredients Elycine (UNII: TE7660XO ODIUM PHOSPHATE, I odium Phosphate, Monol	Moiety 3K1W2T1M IC) DIBASIC, UI pasic, Unspec	INTRAMUSCULAR, SU Ingredient Name 6) (interferon alfa-2b - UNII:43K1N Ingredient Nan NSPECIFIED FORM (UNII: GR6 cified form (UNII: 3980JIH2SW)	JBCUTANEOUS, INTR W2T1M6)	Basis o	alfa-2b 20 m 2.3 r 0.55	69 ug in 1 mL Strength g in 1 mL ng in 1 mL
Part 1 of 2 NTRON A nterferon alfa-2b injection, Product Information Route of Administration Active Ingredient/Active nterferon alfa-2b (UNII: 4 nactive Ingredients Slycine (UNII: TE7660XO GODIUM PHOSPHATE, I Godium Phosphate, Monol	Moiety 3K1W2T1M IC) DIBASIC, UI pasic, Unspec	INTRAMUSCULAR, SU Ingredient Name 6) (interferon alfa-2b - UNII:43K1N Ingredient Nan NSPECIFIED FORM (UNII: GR6 cified form (UNII: 3980JIH2SW)	JBCUTANEOUS, INTR W2T1M6)	Basis o	alfa-2b 20 m 2.3 r 0.55	69 ug in 1 mL Strength g in 1 mL ng in 1 mL mg in 1 mL
Part 1 of 2 INTRON A Interferon alfa-2b injection, Product Information Route of Administration Active Ingredient/Active Interferon alfa-2b (UNII: 4 Inactive Ingredients Glycine (UNII: TE7660XO GODIUM PHOSPHATE, I Godium Phosphate, Monol Nibumin Human (UNII: ZI Packaging	Moiety 3K1W2T1M IC) DIBASIC, UI pasic, Unspec	INTRAMUSCULAR, SU Ingredient Name 6) (interferon alfa-2b - UNII:43K1W Ingredient Nan NSPECIFIED FORM (UNII: GR6 cified form (UNII: 3980JIH2SW)	JBCUTANEOUS, INTR W2T1M6)	Basis o interferon a	alfa-2b 20 m 2.3 m 0.55 1 mg	69 ug in 1 mL Strength g in 1 mL ng in 1 mL mg in 1 mL in 1 mL
nactive Ingredients Glycine (UNII: TE7660XO SODIUM PHOSPHATE, I Sodium Phosphate, Monol Albumin Human (UNII: ZI Packaging	: Moiety 3K1W2T1M 1C) DIBASIC, UI pasic, Unspec F514RVZR)	INTRAMUSCULAR, SU Ingredient Name 6) (interferon alfa-2b - UNII:43K1N Ingredient Nan NSPECIFIED FORM (UNII: GR6 cified form (UNII: 3980JIH2SW)	JBCUTANEOUS, INTR W2T1M6) ne 586LBA74)	Basis o	alfa-2b 20 m 2.3 m 0.55 1 mg	69 ug in 1 mL Strength g in 1 mL ng in 1 mL mg in 1 mL

Marketing Category	Appli	cation Number or Monog	raph Citation	Marketing Start Date	Marketing End Date
BLA	BLA103132			06/04/1986	g
	BEITIOSISE				
Part 2 of 2					
STERILE WATER					
water injection, solution					
Product Information					
Item Code (Source)		NDC:0085-4346			
Route of Administration		INTRAMUSCULAR, SU	JBCUTANEOUS, INTR.	AVENOUS	
Inactive Ingredients					
		Ingredient Name			Strength
Water (UNII: 059QF0KO0F	()				
Packaging					
# Item Code		Package Description	n	Marketing Start Date	Marketing End Date
1 NDC:0085-4346-01	5 mL in 1 VIAL;	Type 0: Not a Combination	Product		
Marketing Informati Marketing Category		cation Number or Monog	raph Citation	Marketing Start Date	Marketing End Date
Marketing Category		cation Number or Monog	raph Citation	Marketing Start Date 08/11/2014	Marketing End Date
Marketing Category	Appli	cation Number or Monog	raph Citation		Marketing End Date
Marketing Category BLA	Appli BLA103132	cation Number or Monog	raph Citation		Marketing End Date
Marketing Category BLA	Appli BLA103132 ON	cation Number or Monog cation Number or Monog			
Marketing Category BLA Marketing Informati Marketing Category	Appli BLA103132 ON			08/11/2014	Marketing End Date Marketing End Date
Marketing Category BLA Marketing Informati Marketing Category BLA	Appli BLA103132 ON Appli			08/11/2014 Marketing Start Date	
Marketing Category BLA Marketing Informati Marketing Category BLA INTRON A Interferon alfa-2b kit Product Information	Appli BLA103132 ON Appli		raph Citation	08/11/2014 Marketing Start Date 08/11/2014	
Marketing Category BLA Marketing Informati Marketing Category BLA INTRON A nterferon alfa-2b kit Product Information	Appli BLA103132 ON Appli	cation Number or Monog	raph Citation	08/11/2014 Marketing Start Date	
Marketing Category BLA Marketing Informati Marketing Category BLA INTRON A Interferon alfa-2b kit Product Information Product Type	Appli BLA103132 ON BLA103132	cation Number or Monog	raph Citation	08/11/2014 Marketing Start Date 08/11/2014	Marketing End Date
Marketing Category BLA Marketing Informati Marketing Category BLA NTRON A nterferon alfa-2b kit Product Information Product Type Packaging	Appli BLA103132 ON BLA103132	cation Number or Monog	raph Citation	08/11/2014 Marketing Start Date 08/11/2014 Code (Source)	Marketing End Date
Marketing Category BLA Marketing Informati Marketing Category BLA NTRON A nterferon alfa-2b kit Product Information Product Type Packaging # Item Code	Appli BLA103132 01 BLA103132 BLA103132	cation Number or Monog	raph Citation	08/11/2014 Marketing Start Date 08/11/2014	Marketing End Date
Marketing Category BLA Marketing Information Marketing Category BLA INTRON A Interferon alfa-2b kit Product Information Product Type Packaging # Item Code 1 NDC:0085-4352-01	Appli BLA103132 01 BLA103132 BLA103132	cation Number or Monog IPTION DRUG Package Description	raph Citation Item	08/11/2014 Marketing Start Date 08/11/2014 Code (Source)	Marketing End Date
Marketing Category BLA Marketing Information Marketing Category BLA INTRON A Interferon alfa-2b kit Product Information Product Type Packaging # Item Code 1 NDC:0085-4352-01 Quantity of Parts	Appli BLA103132 ON Appli BLA103132 BLA103132 BLA103132	cation Number or Monogr IPTION DRUG Package Description ARTON	raph Citation Item	08/11/2014 Marketing Start Date 08/11/2014 Code (Source) ing Start Date Indext Date	Marketing End Date
Marketing Category BLA Marketing Informati Marketing Category BLA NTRON A nterferon alfa-2b kit Product Information Product Type Packaging # Item Code 1 NDC:0085-4352-01 Quantity of Parts Part #	Appli BLA103132 01 BLA103132 BLA103132	cation Number or Monogr IPTION DRUG Package Description ARTON	raph Citation Termson Item 08/11/2014	08/11/2014 Marketing Start Date 08/11/2014 Code (Source)	Marketing End Date
BLA Marketing Informati Marketing Category BLA INTRON A interferon alfa-2b kit Product Information Product Type Packaging	Appli BLA103132 ON Appli BLA103132 BLA103132 BLA103132	cation Number or Monogr IPTION DRUG Package Description ARTON	raph Citation Item	08/11/2014 Marketing Start Date 08/11/2014 Code (Source) ing Start Date Indext Date	Marketing End Date Marketing End Date

Part 1 of 2					
INTRON A					
interferon alfa-2b injection,	powder, for solution				
Product Information					
Route of Administration		INTRAMUSCULAR, SUBCUTANEOUS, INTF	AVENOUS		
Active Ingredient/Active	Moiety				
		Ingredient Name		is of Strengt	0
interferon alfa-2b (UNII: 43	KIW2TIM6) (inter	feron alfa-2b - UNII:43K1W2T1M6)	interfer	on alfa-2b	192 ug in 1 mL
Inactive Ingredients					
		Ingredient Name			Strength
Glycine (UNII: TE7660XO1					20 mg in 1 mL
		IFIED FORM (UNII: GR686LBA74)			2.3 mg in 1 mL
Sodium Phosphate, Monoba Albumin Human (UNII: ZII	-	rm (UNII: 3980J1H2SW)			0.55 mg in 1 mL 1 mg in 1 mL
	514(()2()				
Packaging					
# Item Code		Package Description	Marketing Start D	ate	Marketing End Date
		Not a Combination Product			-
Marketing Information	on				
Marketing Category	Appli	cation Number or Monograph Citation	Marketing Start D	ate	Marketing End Date
BLA	BLA103132		06/04/1986		
Part 2 of 2					
STERILE WATER					
water injection, solution					
Product Information					
Item Code (Source)		NDC:0085-4346			
Route of Administration		INTRAMUSCULAR, SUBCUTANEOUS, INTR	AVENOUS		
Route of Auministration					
Inactive Ingredients					
		Ingredient Name			Strength
Water (UNII: 059QF0KO0R	.)				
Packaging					
# Item Code		Package Description	Marketing Start	Date	Marketing End Date
1 NDC:0085-4346-01	3 mL in I VIAL;	Fype 0: Not a Combination Product			

Product Type

Route of Administration

Marketing Category	Applic	cation Number or Monograph Citation	Marketing Start Date	Marketing End Date
BLA	BLA103132		08/11/2014	
Marketing Information	on			
Marketing Category	Applic	cation Number or Monograph Citation	Marketing Start Date	Marketing End Date
BLA	BLA103132		08/11/2014	
NTRON A nterferon alfa-2b injection, s	olution			
Product Information				
Product Type		HUMAN PRESCRIPTION DRUG	Item Code (Source)) NDC:0085-1168
Route of Administration		SUBCUTANEOUS, INTRAMUSCULAR		
Active Ingredient/Active	Moiety			
icerve ingreutent/Active	-	ngredient Name	Basis of Str	ength Strength
nterferon alfa-2h (UNII: 47		feron alfa-2b - UNII:43K1W2T1M6)	Interferon alfa-2	
		Ingredient Name		Strength
		Ingredient Name		3.75 mg in 0.5 mL
sodium chloride (UNII: 451)		FIED FORM (UNII: GR686LBA74)		0.9 mg in 0.5 mL
Sodium Phosphate, Monob				0.65 mg in 0.5 mL
edetate disodium (UNII: 7Fl	-			0.05 mg in 0.5 mL
polysorbate 80 (UNII: 6OZF	· · · · · · · · · · · · · · · · · · ·			0.05 mg in 0.5 mL
metacresol (UNII: GGO4Y8				0.75 mg in 0.5 mL
Packaging				
# Item Code		Package Description	Marketing Start	Date Marketing End Da
	in 1 CARTON		06/04/1986	
1 3.	.8 mL in 1 VIAL, M	ULTI-DOSE; Type 0: Not a Combination Prod	let	
Marketing Information	0 n			
Marketing Category		cation Number or Monograph Citation	Marketing Start Date	Marketing End Date
BLA	BLA103132	and a standard and a standard and a standard	06/04/1986	internet ing End Date
	BERTIUSISE		00/04/1900	
NTRON A				
IIIIIIII				
nterferon alfa-2b injection, s	olution			

SUBCUTANEOUS, INTRAMUSCULAR, INTRALESIONAL

HUMAN PRESCRIPTION DRUG

NDC:0085-1133

Item Code (Source)

	Ingredient Name		Basis of Strength	Strength
Interferon alfa-2b (UN	II: 43K1W2T1M6) (Interferon alfa-2b - UNII:43K1W2T1M6)		Interferon alfa-2b	19.2 ug in 0.5 mL
Inactive Ingredients				
	Ingredient Name			Strength
sodium chloride (UNII	451W47IQ8X)		3.	.75 mg in 0.5 mL
SODIUM PHOSPHAT	E, DIBASIC, UNSPECIFIED FORM (UNII: GR686LBA74)		0.	.9 mg in 0.5 mL
Sodium Phosphate, Mo	nobasic, Unspecified form (UNII: 3980JIH2SW)		0.	.65 mg in 0.5 mL
edetate disodium (UNI	I: 7FLD91C86K)		0.	.05 mg in 0.5 mL
				.05 mg in 0.5 mL
polysorbate 80 (UNII: (OZP39ZG8H)		0.	.05 mg m 0.5 mL
polysorbate 80 (UNII: (metacresol (UNII: GGC	,			75 mg in 0.5 mL
	,			e
metacresol (UNII: GGC	,			e
metacresol (UNII: GGC Packaging	94Y809LO)		0.	.75 mg in 0.5 mL
metacresol (UNII: GGC Packaging # Item Code 1 NDC:0085-1133-01	04Y809LO) Package Description	ct	0. Marketing Start Date	.75 mg in 0.5 mL
metacresol (UNII: GGC Packaging # Item Code	04Y809LO) Package Description 1 in 1 CARTON	ct	0. Marketing Start Date	.75 mg in 0.5 mL
metacresol (UNII: GGC Packaging # Item Code 1 NDC:0085-1133-01	04Y809LO) Package Description 1 in 1 CARTON	ct	0. Marketing Start Date	.75 mg in 0.5 mL
metacresol (UNII: GGC Packaging # Item Code 1 NDC:0085-1133-01	Package Description 1 in 1 CARTON 3.2 mL in 1 VIAL, MULTI-DOSE; Type 0: Not a Combination Production	ct	0. Marketing Start Date	.75 mg in 0.5 mL
metacresol (UNII: GGC Packaging # Item Code 1 NDC:0085-1133-01 1	Package Description 1 in 1 CARTON 3.2 mL in 1 VIAL, MULTI-DOSE; Type 0: Not a Combination Production		0. Marketing Start Date	.75 mg in 0.5 mL

Labeler - Merck Sharp & Dohme Corp. (001317601)

Revised: 5/2018

Merck Sharp & Dohme Corp.